


FOAMGLAS® INSULATION PREFABRICATED AND PREASSEMBLED PRODUCT RANGE



Overview

Trotagnosticiii tanci intaac colationic	•
FOAMGLAS® prefabricated elements - general information	5
Piping	
PSH - Pipe half sections- single- & multi-layer configuration	6
PSQ - Pipe quarter sections - single- & multi-layer configuration	7
PSG - Curved pipe segments - single- & multi-layer configuration	8
Elbows - Bend insulation - single- & multi-layer configuration	9-10
T Pieces - T shaped intersections - single- & multi-layer configuration	11-12
Boxes - Flanges and valves - single- & multi-layer configuration	13-14
Pipe reducers - Conical & eccentric pipe reducers - single- & multi-layer configuration	15
Pipe caps - End covers - single- & multi-layer configuration	16
TMH/TMP - Termination pieces for piping	17
Victaulic elbows - Bend insulation, optimised for Victaulic fittings	18
Equipment	
TSG - Curved tank wall segments - single- & multi-layer configuration	19
TSGP - Pre-assembled curved tank wall segments - single- & multi-layer configuration	20
Vessel Head Segments - single- & multi-layer configuration	21
Vessel Head Segments - Pre-assembled, single- & multi-layer configuration	22
SHS - Spherical head segments - single- & multi-layer configuration	23
CSG - Segments for conical equipment - single- & multi-layer configuration	24
CSGP - Pre-assembled elements for conical equipment - single- & multi-layer configuration	25
Coatings - Pre-applied coatings	26-28
Example of our measurement sheet for FOAMGLAS® Boxes	29
Information on types, dimensions and standardizations	30-30
Selection of project references	37-39

Prefabrication: tailor-made solutions

Tailor-made FOAMGLAS® insulation delivered on site for time- and cost-savings.

Due to the increasing demand for FOAMGLAS® insulation in custom-made elements, a special prefabrication plant in Klasterec (Czech Republic) was established, where fabricated elements are produced in accordance with our high quality standards.

Our FOAMGLAS® prefabricated elements are made out of FOAMGLAS® ONE™ insulation. The thermal properties are in this case the same as FOAMGLAS® ONE™ slabs (for more information about the properties of FOAMGLAS® ONE™ insulation, we refer to the respective datasheet). On request, FOAMGLAS® prefabricated elements can also be manufactured from other grades.

Advantages of prefabrication

√ Minimise the amount of on-site cutting - Every FOAMGLAS® prefabricated element is delivered tailor-made for your specific project

- ✓ Increase the speed of installation Our prefabricated elements can be installed straight out of the box.
- √ Easy to fit FOAMGLAS® prefabricated elements are easy to install and manipulate with simple tools like a hand saw.
- √ Removable for inspection FOAMGLAS® prefabricated elements can be easily removed for maintenance purposes.

√ Easier handling of large sections of insulation -

FOAMGLAS® prefabricated elements are packed in easy to handle quantities.

- √ Virtually every size and shape is possible Our fabrication facility is flexible enough to handle special requests and large units.
- ✓ **Better installed quality -** FOAMGLAS® machine-made, prefabricated elements are more consistent and higher in quality compared to on-site manual cutted pieces.

Available component pieces

- · Straight pieces for pipework
- Elbows
- T-pieces
- Reducers
- Termination pieces
- Valve fittings
- Flange fittings
- · Equipment pieces
- Heads
- · Conical pieces

Available factory-applied coatings:

- HTAA: High temperature anti-abrasive
- LTAA: Low temperature anti-abrasive
- · Bituminous cell filler for outer layer
- PC® 700K: glass fiber mesh reinforced finish
- TEROSTAT PC® FRi
- PITTWRAP® B100 alubutyl vapor barrier jacketing



FOAMGLAS® prefabricated elements

General information

We provide tailor-made prefabricated insulation elements and in order to produce these to exact requirements, we need accurate information to be able to produce them accordingly.

Service temperature

For every element we need to know the service temperature. Depending on the service temperature, we adapt our manufacturing process to ensure the quality of every prefabricated element for the respective temperature range.

- o T≤ ambient: we adhere our FOAMGLAS® prefabricated elements with hot bitumen.
- o **T > ambient and ≤ 120°C:** we adhere our FOAMGLAS® prefabricted elements with hot bitumen or high-temperature adhesive.
- o T > 120°C: we adhere our FOAMGLAS® prefabricated elements with high-temperature adhesive.
- o T < -175°C: we adhere our FOAMGLAS® prefabricated elements with high-temperature adhesive.

The additional data required is determined by the type of element throughout this document.

Anti-abrasive coating

Depending on the service conditions, an anti-abrasive coating can be applied to the inner surface of the FOAMGLAS® prefabricated elements. The possible site application of an anti-abrasive on site must be indicated with the order, since its application requires the internal diameter to be increased.

Dimensions

FOAMGLAS® prefabricated elements can be delivered in standard thicknesses of (25 - 30) - 40 - 50 - 60 - 70 - 80 - 90 - 100 and 120 mm. Other thicknesses are also available on request.

External coatings

Every FOAMGLAS® prefabricated element, regardless of type, can be delivered with a factory-applied external coating. We have a large range of coatings, each with their individual properties and purpose. For more information about their characteristics, please consult the respective product data sheets.

Traced piping

In case the inside insulation diameter is different from the pipe diameter, we manufacture in an oversize diameter to make sure the FOAMGLAS® insulation layer fits perfectly. In this case the pipe diameter must also be indicated in order that elbows may be formed to the correct radius.

ASTM regulations

All FOAMGLAS® prefabricated elements are produced to fully comply with ASTM C 1639 "Fabrication of Cellular Glass Pipe and Tubing Insulation".

Important The prefabricated and pre-assembled elements contained herein belong to our standard product range. Other non-standard elements or special requests can be considered. Please consult us for more information.

Additional information, product data sheets and safety data sheets are available online:

http://www.foamglas.com

PSH

Pipe half sections for insulation of straight pipes

FOAMGLAS® insulation PSH is a prefabricated half section for the insulation of straight pipes in industrial and commerical pipe work. The shells are supplied tailor-made, allowing for fast and easy installation.

FOAMGLAS® insulation pipe half sections are available in sizes up to and including nominal pipe diameters of 10" (273 mm).

Mandatory data

To be able to produce tailor-made prefabricated elements, we need the following dimensions of the pipe to be insulated:

Pipe diameter In mm, inch or DN.

Straight length

Insulation thickness and number of layers

Service temperature

Tolerances

The following tolerances applied to FOAMGLAS® insulation PSH pieces ensure a normal free movement between the shells and the pipes to be insulated:

- Inside shell diameter: +1 to +3 mm

Length: ± 2 mm

- Thickness: ± 2 mm

Standard length (SL)

Our half shells for pipe insulation are supplied in "Standard Lengths" of 600 mm. The length to be insulated is divided by 0.6 and rounded up to the half standard length, i.e. one half shell to be cut in two.

Example

Required length: 80.5m

Number of standard lengths: $80.5 \, \text{m} : 0.6 \, \text{m/SL} = 134.16 \, \text{SL}$. When rounding to the half standard lengths, we will obtain 134.5 standard length.

The furnished length will be: $134.5 \text{ SL } \times 0.6 \text{ m/SL} = 80.7\text{m}$. **This is equal to 269 PSH's.**

Multi-layer configuration

Same specification as single-layer configuration.

Tolerances on inside diameter: +2 to +4 mm





PSQ

Pre-assembled pipe quarter sections for insulation of straight pipes

FOAMGLAS® insulation PSQ is a prefabricated quarter section for the insulaton of straight pipes in industrial and commerical pipe work. The shells are supplied tailor-made, allowing for fast and easy installation.

FOAMGLAS® insulation pipe quarter sections are available for nominal pipe sizes above 10" (273 mm) up to and including 24" (610 mm).

On request, half sections (PSH) can also be delivered within this range.

Advantages:

- √ Number of segments to install is reduced by 50 75%
- √ Similar reduction of joints and optional joint-filler
- √ Optimised quality of the insulation (less field joints)
- √ Best condition for pre-applied outside coating

Mandatory data

To be able to produce tailor-made prefabricated elements, we need the following dimensions of the pipe to be insulated:

Pipe diameter In mm, inch or DN.

Straight length

Insulation thickness and number of layers

Service temperature

Tolerances

The following tolerances applied to FOAMGLAS® PSQ ensure a normal free movement between the shells and the pipes to be insulated:

- Inside shell diameter: +1 to +3 mm
- Length: ± 2 mm
- Thickness: ± 2 mm

Standard length (SL)

Quarter shells for pipe insulation are supplied in "Standard Lengths" of 600 mm. The length to be insulated is divided by 0.6 to determine the number of Standard Lengths. This calculated number will be rounded up to the next half length.

Example

Required length: 80.5m


Number of standard lengths: 80.5m: 0.6 m/SL = 134.16 SL. When rounding to the half standard lengths, we will obtain 134.5 standard length.

The furnished length will be: $134.5 \text{ SL} \times 0.6 \text{ m/SL} = 80.7 \text{m}$. **This is equal to 538 PSQ's.**

Multi-layer configuration

Same specification as single-layer configuration.

Tolerances on inside diameter: +2 to +4 mm





PSG

Curved segments for insulation of straight pipes

FOAMGLAS® insulation PSG is a prefabricated segment for the insulation of straight pipes in industrial and commerical pipe work. The segments are supplied tailor-made, allowing for fast and easy installation.

FOAMGLAS® insulation egments are available in sizes for nominal pipe diameters above 24" (610 mm). Segmented pipe insulation will be fabricated in equal widths in a way that the pipe circumference is covered without additional field cuts.

On request, quarter sections (PSQ) can also be delivered within this range.

Mandatory data

To be able to produce tailor-made prefabricated elements, we need the following dimensions of the pipe to be insulated:

Pipe diameter In mm, inch or DN.

Straight length

Insulation thickness and number of layers

Service temperature

Tolerances

The following tolerances applied to FOAMGLAS® PSG ensure a normal free movement between the segments and the pipelines to be insulated:

- Inside diameter: +1 to +3 mm

Length: ± 2 mmThickness: ± 2 mmWidth: ± 2 mm

Standard length (SL)

FOAMGLAS® PSG prefabricated segments have a standard length of 600 mm. The length of the pipe to be insulated will be divided by 0.6 to determine the number of Standard Lengths. This calculated number will be rounded up to the next half length.

Number of segments per circumference


All FOAMGLAS® PSG prefabricated segments have an exterior width of maximum 225 mm and are supplied in equal widths. This determines the number of segments per SL.

Multi-layer configuration

Same specification as single-layer configuration.

Tolerances on inside diameter: +2 to +4 mm





Elbows

Bend insulation

FOAMGLAS® insulation elbows are prefabricated fittings for the insulation of elbows in industrial and commerical pipe work. The elbows are supplied tailor-made, allowing for fast and easy installation.

FOAMGLAS® insulation elbows are available in sizes for diameters up to and including 914 mm. FOAMGLAS® prefabricated elbows have a standard radius of curvature of R = 1.5 D (type 3D) and can be supplied in the same thicknesses as sections and segments for straight pipes.

Mandatory data

To be able to produce tailor-made prefabricated elements, we need the following dimensions of the elbow to be insulated:

Pipe diameter In mm, inch or DN.

Service temperature

Insulation thickness

Desired angle

Radius (or elbow type)

Tolerances

The following tolerances applied to FOAMGLAS® prefabricated elbows ensure a normal free movement between the elbows and the piping to be insulated:

- Inside diameter:
 - o < 273 mm : +1 to +3 mm
 - o ≥ 273 mm : +1 to +5 mm
 - o ≥ 500 mm : +2 to +8 mm
- Curvature radius :
 - o < 273 mm : ± 3 mm
 - o ≥ 273 mm : ± 5 mm
 - o ≥ 500 mm : ± 10 mm
- Insulation thickness: ± 2 mm

Additional info (also see appendix 1.2)

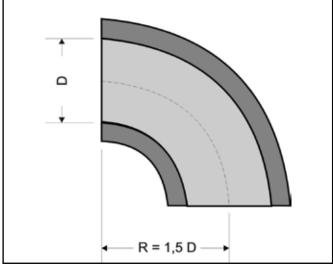
- $\bf 1$ Our standard radius of curvature is equal to one and a half diameter (1.5D). These elbows are also referred to as long radius or type 3D. (The rule R = 1.5D applies to the nominal diameter in inches).
- **2** D is not the real diameter, but the nominal inch size. To convert to mm, nominal inch size should be multiplied by 25.4. Exception is made for small bore piping (< 1"): they usually have the same radius as a 1" elbow.

Example 1: pipe diameter = 60.3 mm, elbow $1.5D --> radius = <math>2 \times 25.4 \times 1.5 = 76.2$ mm

Example 2: pipe diameter = 3/4", elbow 1.5D --> radius = 1 x $25.4 \times 1.5 = 38.10$ mm.

- 3 Elbows can be cut to a different radius of curvature.
- **4** In case the inside insulation diameter is different from the pipe diameter (e.g. traced pipe work or overfit insulation), both have to be submitted. We have to fabricate an oversize diameter, but the radius will be calculated as the following: nominal pipe size (inch) x 25.4 mm x 1.5.





Elbows

Bend insulation, multi layer configuration

FOAMGLAS® insulation elbows are prefabricated fittings for the insulation of elbows in industrial and commerical pipe work. The elbows are supplied tailor-made, allowing for fast and easy installation.

FOAMGLAS® insulation elbows are available in sizes for diameters up to and including 914 mm. FOAMGLAS® prefabricated elbows have a standard radius of curvature of R = 1.5 D (type 3D) and can be supplied in the same thicknesses as sections and segments for straight pipes.

Mandatory data

To be able to produce tailor-made prefabricated elements, we need the following dimensions of the elbow to be insulated:

Pipe diameter In mm, inch or DN.		
Service temperature		
Insulation thickness		
Desired angle		
Radius (or elbow type)		

Tolerances

The following tolerances applied to FOAMGLAS® prefabricated elbows ensure a normal free movement between the elbows and the piping to be insulated:

Inside diameter:

< 273 mm: +2 to +4 mm ≥ 273 mm: +3 to +5 mm \geq 500 mm : +6 to +12 mm

Curvature radius:

< 273 mm : ± 3 mm ≥ 273 mm : ± 5 mm \geq 500 mm : ± 10 mm Insulation thickness: ± 2 mm

R = 1,5 D

Specific for multi-layer elbows:

- Second layer is fabricated with 90° staggered longitudinal
- Second layer will extend 75 mm at both ends. As such. staggering of circumferential joints is guaranteed.


Additional info (also see appendix 1.2)

- 1 Our standard radius of curvature is equal to one and a half diameter (1.5D). These elbows are also referred to as long radius or type 3D. (The rule R = 1.5D applies to the nominal diameter in inches).
- **2** D is not the real diameter, but the nominal inch size. To convert to mm. nominal inch size should be multiplied by 25.4. Exception is made for small bore piping (< 1"): they usually have the same radius as a 1" elbow.

Example 1: pipe diameter = 60.3 mm, elbow 1.5D --> radius = 2 x 25.4 x 1.5 = 76.2 mm

Example 2: pipe diameter = 3/4", elbow 1.5D --> radius = 1 x 25.4 x 1.5 = 38.10 mm.

- **3** Elbows can be cut to a different radius of curvature.
- 4 In case the inside insulation diameter is different from the pipe diameter (e.g. traced pipe work or overfit insulation) both have to be submitted. We have to fabricate an oversize diameter, but the radius will be calculated as the following: nominal pipe size (inch) x 25.4 x 1.5.



T-Pieces

T-shaped insulation

FOAMGLAS® insulation T-pieces are designed to easily insulate intersections in industrial and commerical pipe work. The T-pieces are supplied tailor-made, allowing for fast and easy installation.

FOAMGLAS® insulation can be prefabricated in equal, as well as unequal T-pieces (of which Ø1 ≠ Ø2).

Mandatory data

To be able to produce tailor-made prefabricated elements, we need the following dimensions of the T piece to be insulated:

Pipe diameter 1 In mm, inch or DN.			
Pipe diameter 2 In mm, inch or DN.			
Insulation thickness			
Service temperature			

Tolerances

The following tolerances applied to FOAMGLAS® prefabricated T pieces ensure a normal free movement between the T pieces and the piping to be insulated:

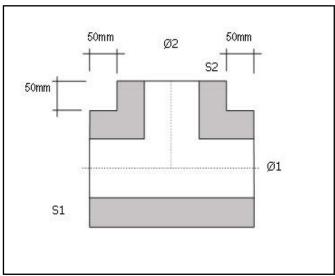
- Inside shell diameter: +1 to +3 mm
- Length: ± 2 mmThickness: ± 2 mm

Additional info

- **1** Our prefabricated T pieces are delivered with an inner corner fitting a welded Tee (see fabrication design in the middle of this page). In case of fabricated (radiused) T pieces, it may be necessary to abrade the inner side to make them fit completely.
- **2** We don't fabricate T pieces for angles other than 90°.

Alternative: We can also provide T Boxes for the insulation of pipe work intersections. See respective sheet for full details.





T-pieces

T-shaped insulation, Multi-layer configuration

FOAMGLAS® insulation T-pieces are designed to easily insulate intersections in industrial and commerical pipe work. The T-pieces are supplied tailor-made, allowing for fast and easy installation.

FOAMGLAS® insulation can be prefabricated in equal, as well as unequal T-pieces (of which $\emptyset 1 \neq \emptyset 2$).

Mandatory data

To be able to produce tailor-made prefabricated elements, we need the following dimensions of the T piece to be insulated:

Pipe diameter 1 In mm, inch or DN.

Pipe diameter 2 In mm, inch or DN.

Insulation thickness and number of layers

Service temperature

Tolerances

The following tolerances applied to FOAMGLAS® prefabricated T pieces ensure a normal free movement between the T pieces and the piping to be insulated:

- Inside shell diameter: +2 to +4 mm

- Length: ± 2 mm

Thickness: ± 2 mm

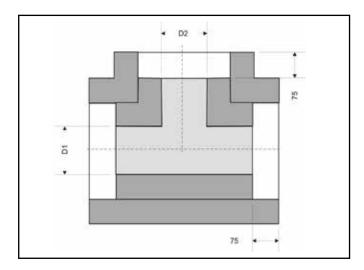
Additional info

- **1** Our prefabricated T pieces are delivered with an inner corner fitting a welded Tee (see fabrication design in the middle of this page). In case of fabricated (radiused) T pieces, it may be necessary to abrade the inner side to make them fit completely.
- 2 We don't fabricate T pieces for angles other than 90°.

Alternative: We can also provide multi-layer T Boxes for the insulation of pipe work intersections. See respective sheet for full details.

Specific for multi-layer T pieces:

- Second layer is fabricated with 90° staggered longitudinal joint.
- Second layer will extend 75 mm at both ends. As such, staggering of circumferential joints is guaranteed.
- The first layer is supplied in 3 pieces, the supplementary layers in two pieces.
- Depending on the size, the number of pieces can be variable





Boxes

Flange and valve insulation

FOAMGLAS® insulation prefabricated boxes are designed to insulate valves and flanges in ndustrial and commerical pipe work. The boxes are supplied tailor-made, allowing for fast and easy installation.

FOAMGLAS® insulation can be prefabricated in boxes for practically all dimensions. The only limitation is the ability to transport and handle it safely at the job site. If a fabricated box turns out to be too large to transport in one piece, it can be delivered in multiple sections and reassembling can be performed on site.

Tolerances

The following tolerances applied to FOAMGLAS® prefabricated boxes ensure a normal free movement between the boxes and the equipment to be insulated:

- Inside shell diameter: +1 to +5 mm

- Thickness: ± 2 mm

Width + Length + Height : < 273 mm: -1 to +5 mm

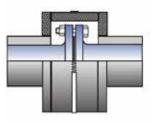
≥ 273 mm: -1 to +9 mm

Every single box is tailor-made to the requirements of the customer. This means the customer should provide certain details (see our measurement sheet on page 29 for more information).

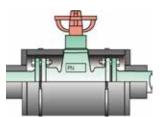
We have three standardized boxes in our product range:

See appendix 1.4 and 1.5 for information on types, dimensions and standardizations

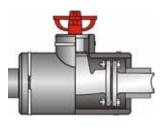
1 F box: F-Type Box: flange cover.



2 V Box: V-Type Box: valve cover.



3 T box: T-Type Box: Valve cover with extended insulation of the valve stem.





Boxes

Flange and valve insulation, multi-layer configuration

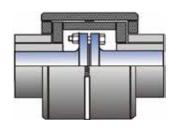
FOAMGLAS® insulation prefabricated boxes are designed to insulate valves and flanges in ndustrial and commerical pipe work. The boxes are supplied tailor-made, allowing for fast and easy installation.

FOAMGLAS® insulation can be prefabricated in boxes for practically all dimensions. The only limitation is the ability to transport and handle it safely at the job site. If a fabricated box turns out to be too large to transport in one piece, it can be delivered in multiple sections and reassembling can be performed on site.

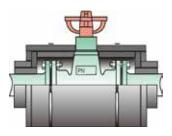
We have three standardized multi layer boxes in our product range:

See appendix 1.4 and 1.5 for information on types, dimensions and standardizations

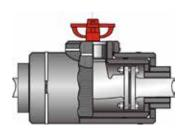
1 Double-layer F box: F-Type Box: flange cover.



2 Double-layer V Box: V-Type Box: valve cover.



3 Double-layer T box: T-Type Box: Valve cover with extended insulation of the valve stem.





Pipe reducers

Insulation for pipe reducers

FOAMGLAS® insulation pipe reducers are designed to easily insulate pipes of which the diameter changes in industrial and commerical pipe work. The pipe reducers are supplied tailor-made, allowing for fast and easy installation. By using prefabricated pipe reducers, the amount of on-site cutting and fitting is reduced to a minimum as cutting sections/segments is no longer necessary.

Mandatory data

To be able to produce tailor-made prefabricated elements, we need the following dimensions of the pipe reducer to be insulated:

Pipe diameter 1 In mm, inch or DN.

Pipe diameter 2 In mm, inch or DN.

Insulation thickness

Service temperature

Concentric or eccentric type

Tolerances

The following tolerances applied to FOAMGLAS® prefabricated pipe reducers ensure a normal free movement between the pipe reducers and the piping to be insulated:

- Inside shell diameter: +1 to +3 mm
- Length: ± 2 mm
- Thickness: ± 2 mm



Additional info

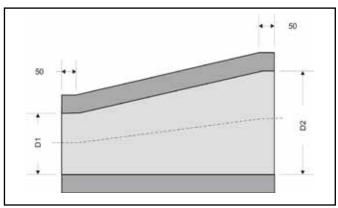
- **1.** At both sides of the reducer, a length of straight pipe insulation will be included. This insulation piece will extend 50 mm either side of both fitting welds
- **2.** For the dimensioning of the reducer itself, the applicable ANSI standards will apply.

see appendix 1.3 for standardized dimensions

Specific for multi-layer pipe reducers:

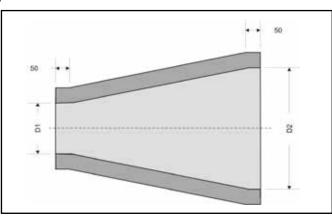
- · Second layer is fabricated with staggered longitudinal joint.
- Second layer will extend 75 mm at both ends. As such, staggering of circumferential joints is guaranteed.

Eccentric pipe reducer



concentric pipe reducer





Pipe end caps

Insulation for pipe end caps

FOAMGLAS® insulation pipe end caps are designed to easily insulate the end points of in industrial and commerical pipe work. The pipe end caps are supplied tailor-made, allowing for fast and easy installation. By using prefabricated pipe end caps, the amount of on-site cutting and fitting is reduced to a minimum.

Mandatory data

To be able to produce tailor-made prefabricated elements, we need the following dimensions of the pipe end cap to be insulated:

Pipe diameter In mm, inch or DN.

Insulation thickness and number of layers

Service temperature

Tolerances

The following tolerances applied to FOAMGLAS® prefabricated pipe end caps ensure a normal free movement between the end caps and the object to be insulated.

- Inside shell diameter: +1 to +3 mm
- Length: ± 2 mm
- Thickness: ± 2 mm

Additional info

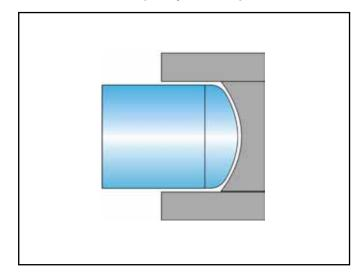
- **1.** Prefabricated end cap insulation will have flat ends. This reduces fabrication costs and simplifies multiple layer systems.
- **2.** For the dimensioning of the end cap itself, the applicable ANSI standards will apply.
- **3.** The total length of the end cap will be:

Diameters ≤ 10" : 300 mm Diameters > 10" : 600 mm

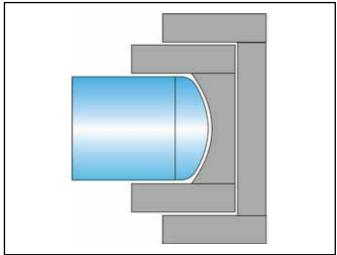
Specific for multi-layer end caps:

- Second layer is fabricated with staggered longitudinal joint.
- Circumferential joints will be staggered as per typical drawing.
- Tolerances on inside diameter of 2nd layer: +2 to +4 mm

Single-layer end cap



Double-layer end cap



Victaulic elbows

Bend insulation, optimised for Victaulic fittings

FOAMGLAS® insulation victaulic elbows are prefabricated fittings designed for the insulation of elbows in industrial and commerical pipe work that are equiped with mechanical pipe joining systems. The elbows are supplied tailor-made, allowing for fast and easy installation.

 $FOAMGLAS^{\circ}$ insulation elbows are available in sizes for diameters up to and including 914 mm. $FOAMGLAS^{\circ}$ prefabricated elbows have a standard radius of curvature of R = 1.5 D (type 3D) and can be supplied in the same thicknesses as sections and segments for straight pipes.

Mandatory data

To be able to produce tailor-made prefabricated elements, we need the following dimensions of the bend to be insulated:

Pipe diameter In mm, inch or DN.		
Angle and radius		
Coupling dimensions or type		
Insulation thickness		
Service temperature		

Tolerances

The following tolerances applied to FOAMGLAS® prefabricated Victaulic elbows ensure a normal free movement between the elbows and the piping to be insulated:

- Inside diameter :

< 273 mm: +1 to +3 mm
 ≥ 273 mm: +1 to +5 mm
 ≥ 500 mm: +2 to +8 mm

- Curvature radius:

o < 273 mm : \pm 3 mm o \geq 273 mm : \pm 5 mm o \geq 500 mm : \pm 10 mm Insulation thickness : \pm 2 mm

Additional info

In order to provide a clear overview, we have standardized prefabricated Victaulic elbows. See table below for all possibilities.

DN	Diameter mm	FOAMGLAS® Thickness mm
50	60	25
65	76	25
80	89	25
100	114	25
125	140	30
150	168	30
200	219	40

Multi-layer configuration

Additional layers of FOAMGLAS® insulation will be normal FOAMGLAS® elbows as described in the respective sheet for this element.





TSG

Curved segments for vessels and tanks

FOAMGLAS® insulation TSG is a prefabricated segment designed for the insulation of large diameter pipes and cylindrical tank walls. The segments are supplied tailor-made allowing for fast installation and are suitable for insulating all kind of tank wall surfaces.

FOAMGLAS® insulation TSG segments are available in sizes for diameters above 914 mm.

Mandatory data

To be able to produce tailor-made prefabricated elements, we need following dimensions of the tank to be insulated:

Exterior tank diameter			
Insulation thickness and number of layers			
Length of cylindrical part to be insulated			
Service temperature			

Tolerances

The following tolerances applied to FOAMGLAS® TSG ensure a normal free movement between the segments and the equipment to be insulated:

- Inside diameter: +1 to +3 mm

Length: ± 2 mmWidth: ± 2 mmThickness: ± 2 mm


Additional info

Size of delivered segments:

For diameters up to 1999 mm \rightarrow segments of 600 mm long and approximately 220 mm wide

For diameters 2000 mm and above \rightarrow segments of 600 mm long and approximately 445 mm wide





TSGP

Pre-assembled curved segments for vessels and tanks

FOAMGLAS® insulation TSGP are preassembled TSG segments designed for the insulation of large diameter pipes and cylindrical tank walls. Multiple FOAMGLAS® TSG segments, whether being single- or multi-layered, can be preassembled in our production unit to create large sections for the insulation of equipment and tank walls. This is possible for practically all dimensions, the only limitations are transport and the ability to handle it safely on the job site.

Using preassembled TSGP segments reduces the amount of on-site fitting and glueing which results in faster installation times.

Multi-layer configuration

Additional layers can be adhered on top of each other in a cross pattern. As such, staggering of all joints is guaranteed.

Advantages:

- √ Number of segments to install is reduced by 50 75%
- √ Similar reduction of joints and optional joint-filler
- √ Optimised quality of the insulation (less field joints)
- √ Best condition for pre-applied outside coating





Vessel heads

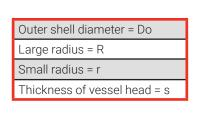
Vessel head segments

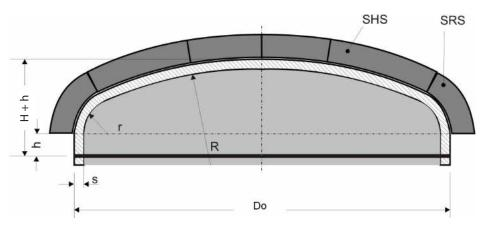
FOAMGLAS® vessel head segments are prefabricated segments designed for the insulation of vessel heads. The segments are supplied tailor-made allowing for fast installation and can be fabricated to fit all of the common types of vessel heads.

FOAMGLAS® insulation can be prefabricated in vessel head segments for diameters from 750 mm up to 5000 mm and even larger..

Mandatory data

To be able to produce tailor-made prefabricated elements, we need the following dimensions of the tank head to be insulated:





H: Head height from tangent line

h: Distance between tangent line and weld line

Thus, we produce a prefabricated head based on following figures:

The large radius, being R + s

The small radius, being r + s

Example: HEH-type head with Do of 1000 mm and head thickness of 20 mm. FOAMGLAS® insulation thickness of 60 mm. Delivered prefabricated head will be as following: diameter = $1000 \mid R = 1020 \mid r = 120 \mid d = 60$

See appendix 1.1 for more information

Tolerances

The following tolerances applied to FOAMGLAS® vessel head segments ensure a normal free movement between shells and the vessel head to be insulated:

Curvature: ± 5 mm

Length: ± 2 mm

- Width: ± 2 mm

Thickness: ± 2 mm

Additional info

A tailor made FOAMGLAS® vessel head consists of different types of segments.

It is possible to choose our pre-assembled heads (see following page for more information). If not, you will obtain tailor-made separate segments which need to be installed.

Vessel heads

Preassembled vessel head

Multiple FOAMGLAS® vessel head segments, regardless of being single or multi-layered, can be adhered in our production unit to create a completely preassembled vessel head.

Advantages:

Minimise the amount of on-site cutting

Every FOAMGLAS® prefabricated element is delivered tailormade for your project which has a positive effect on the labour cost

Increase the speed of installation

Directly fit the FOAMGLAS® prefabricated elements around he tank. This decreases the installation times making shutdowns more effective and cost-efficient.

Easily removable for inspection

FOAMGLAS® prefabricated elements can easily removed and reinstalled for maintenance purposes.

Easier handling of large sections of insulation

FOAMGLAS® prefabricated elements are packed in easy to handle quantities.

Better installed quality

FOAMGLAS® prefabricated elements are machine made and have a constant quality across the range.

Pre-assembling of vessel heads is possible for practically all dimensions. The only limitations are transport and the ability to handle it safely on the job site. If a prefabricated vessel head turns out to be too large to transport in one piece, we will deliver it in multiple sections and reassembling has to be done on site .

Multi-layer configuration

The second layer of FOAMGLAS® prefabricated head insulation cannot be of the same type as the first layer. E.g.: HEH first layer + HEH second layer will never fit.

The solution is to mention the head type and give complete data for the first layer. We will calculate the correct radiuses based on these figures and our experience.

Example: HEH-type head with OD of 1000 mm and head thickness of 20 mm. FOAMGLAS® insulation thickness of 60 mm (first layer) + 50 mm (second layer).

The second layer will have: diameter = $1120 \mid R = 1080 \mid r = 180 \mid d = 50$

See appendix 1.1 for more information





SHS

Spherical head segments

FOAMGLAS® insulation SHS segments are prefabricated spherical head segment designed for the insulation of spheres and other spherical shaped equipment. The segments are supplied tailor-made allowing for fast installation and are suitable for insulating all kind of spherical tanks and industrial equipment.

FOAMGLAS® insulation can be prefabricated in spherical head segments for diameters from 950 mm up to 20 000 mm. There are two types of types of SHS, depending on the diameter:

- Segments of 295 x 295 mm for diameters smaller than 1800 mm
- Segments of 295 x 445 mm for diameters of 1800 mm and up

Mandatory data

To be able to produce tailor-made prefabricated elements, we need the following dimensions of the sphere to be insulated:

Exterior object radius

Insulation thickness and number of layers

Service temperature

Tolerances

The following tolerances applied to FOAMGLAS® SHS ensure a normal free movement between the segments and the equipment to be insulated:

Curvature: ± 5 mmLength: ± 2 mm


- Width: ± 2 mm

- Thickness: ± 2 mm

Multi-layer configuration

Same specification as single-layer configuration.





CSG

Segments for conical equipment

FOAMGLAS® insulation CSG segments are prefabricated segments designed for the insulation of conical vessel ends or conical transition parts. The segments are supplied tailor-made allowing for fast installation and are suitable for insulating all kind of conical industrial equipment.

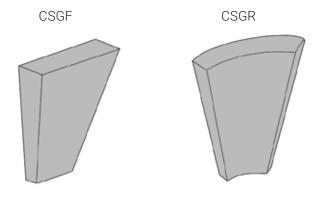
FOAMGLAS® insulation can be prefabricated in radiused conical segments for diameters from 450 mm up to 4000 mm (CSGR) and in flat conical segments for diameters above 4000 mm (CSGF).

- CSGR (radiused): Diameters < 4000mm
- CSGF (flat): Diameters ≥ 4000mm

Mandatory data

To be able to produce tailor-made prefabricated elements, we need following dimensions of the tank to be insulated:

Large diameter
Small diameter
Angle(s) if not concentric
Straight height or length
Insulation thickness and number of layers
Service temperature



Tolerances

The following tolerances applied to FOAMGLAS® CSG ensure a normal free movement between segments and the equipment to be insulated:

- Inside diameter: +1 to +3 mm
- Length: ± 2 mm
- Width: ± 2 mm
- Thickness: ± 2 mm

Additional info

- 1. The length of the conical segments is 450 mm.
- The width is variable with a maximum of 295 mm. It is calculated in order to allow a ringwise application of the segments without additional adjusting.

Multi-layer configuration

Same specification as single-layer configuration.





CSGP

Pre-assembled elements for conical equipment

FOAMGLAS® insulation preassembled trapezoidal parts are designed for the insulation of trapezoidal shaped equipment in industrial pipework. The conical elements are supplied tailor-made, allowing for fast and easy installation.

FOAMGLAS® insulation can be prefabricated in trapezoidal parts for practically all dimensions. The only limitation is the ability to transport and handle it safely to the job site. If a preassembled trapezoidal part turns out to be too large to transport in one piece, it can be delivered in multiple sections and reassembling has to be done on-site.

Mandatory data

To be able to produce tailor-made prefabricated elements, we need the following dimensions of the pipe reducer to be insulated:

Large diameter
Small diameter
Angle(s) if not concentric
Straight height or length
Insulation thickness and number of layers
Service temperature

Tolerances

The following tolerances applied to FOAMGLAS® preassembled trapezoidal parts ensure a normal free movement between the parts and the equipment to be insulated:


- Inside diameter: +1 to +5 mm

Length: ± 2 mmThickness: ± 2 mm

Multi layer configuration

Same specification as single-layer configuration.





Coatings

Pre-applied coatings

Why pre-applied coatings?

Through years of experience with our accessory products, we have the necessary know-how to apply these at our production units. This experience enables us to produce pre-applied FOAMGLAS® insulation in the most optimized circumstances.

Advantages

- · Simpler pre-coated systems
- · Less accessory materials on site
- Prefabrication = quicker installation
- Wide temperature range
- CUI prevention

Inside coatings




Anti abrasive coating

The anti abrasive coating is applied to the inside of the FOAMGLAS® prefabricated element. It reduces abrasion from vibrating piping or equipment. It has strong adhesive qualities through a wide temperature range.

Both a Low Temperature Anti Abrasive (LTAA) and a High Temperature Anti Abrasive (HTAA) is available. Depending on the service temperature, either of these is used:

LTAA: temperature range of -180°C to +130 °C

HTAA: temperature range of -268°C to +430°C



PC® 700K

PC® 700K is a combination of a two-component inorganic mortar and a glass cloth reinforcement to protect the FOAMGLAS® insulation system to suffer from thermal cracking.

It is ideal when the temperatures are very low, very high, or when they cycle rapidly.

Temperature range: -196°C to +400°C

Coatings

Pre-applied coatings

Outside coatings



Terostat PC® FRi

Terostat PC® FRi is a vapor/ weather barrier coating and sealant/adhesive especially formulated for use with FOAMGLAS® insulation in the low to moderate temperature range.

Field application consists of sealing the section joints with the same TEROSTAT PC® FRi which acts as a highly flexible sealant and adhesive. TEROSTAT PC® FRi provides a clean look and a flexible but strong protection.

Temperature range: -50°C to +120°C

Advantages:

- · Joint-free, continuous coating
- Strong & flexible coating/adhesive
- Wide temperature range
- CUI preventive system
- Solvent free
- Reduced installation time



Bituminous cell filler

The Bituminous cell filler is specially formulated for use with FOAMGLAS® insulation in the low to moderate temperature range. It 'fills' the open cells on the surface to protect the unique cell structure of FOAMGLAS® insulation.

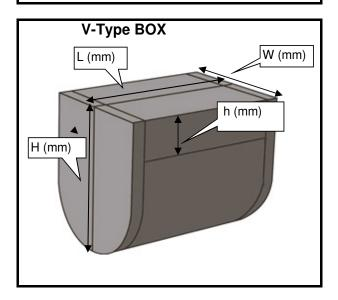


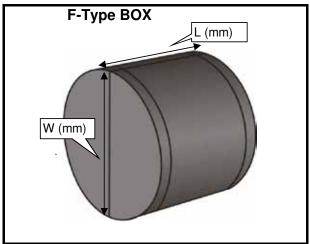
PITTWRAP® B100 foil

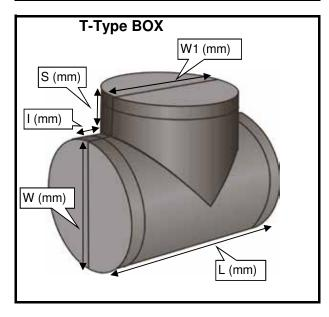
This Alubutyl foil is a versatile foil with outstanding vapour barrier and weatherproof properties. It is strengthened by PET foil to withstand cracks and leaks.

Measurement sheet - FOAMGLAS® Boxes

ALL DIMENSIONS ARE OUTSIDE BOX!







CLIENT:				
ORDER:				
			<u></u>	
ITEM NR:				
BOX TYPE			V F T	
			V or F or T	
END COVERS			YES if complete	
			NO if none	
			or give number (pcs)	
INSULATION TH	HICKNESS	(mm	1)	
		`+	mm	1
Temperature	≤ +120°C		Indicate maximum	
	>+120°C		operating temperatu	e
DIMENSIONS (n	nm\		Outside outer BOX	
			Outside outer BOX	
W				
Н			> V-Box only	
h			> V-Box (optional)	
S			>T-Box only	
			>T-Box (optional)	
W1			>T-Box, only if ≠ W	
Dimensions in capital lett	ers are obligatory	٧.		
small letters only if applic		,,		
	_			
QUANTITY			pieces	
PRE-APPLIED COATINGS - LTAA				
PRE-APPLIED (CATINGS		- LTAA - HTAA	
Inside Box			BIT. CF	
			• ASJ FOIL	
			■ PC® 700K	
Outside Box			■ PITTWRAP® B100	
			• TEROSTAT PC® FR	i

Page:

1.1 Vessel heads

Designation	ENG	Torispherical head	Ellipsoidal head
	DE	Klöpperboden	Korbbogenboden
	FR	Fond GRC	Fond KBB
	PCE	HEH	НКН
Fabrication standards	DE	DIN 28011	DIN 28013
	FR	NFE 81-102	
	INT		
Large radius	R =	Do	0.8 x Do
Small radius	r =	0.1 x Do	0.154 x Do

Designation	ENG	Elliptical head 1.9:1	Elliptical head 2:1
	DE	Elliptischer Boden 1.9:1	Elliptischer Boden 2:1
	FR	Fond elliptique 1.9:1	Fond elliptique 2:1
Fabrication standards	DE		
	FR	NFE 81-103	
	INT		ASME VIII Div.1
Large radius	R =	0.8621 x Di	0.9045 x Di
Small radius	r =	0.1855 x Di	0.1727 x Di

Designation	ENG	Spherical head; boiler end	Dished head; tank end
	DE	Flachgewölbter Boden	Gewölbter Tankboden
	FR	Fond PRC	Fond MRC
Fabrication standards	DE		DIN 6608/6616
	FR	NFE 81-101	NFE 81-104
	INT		EN 12285-1
Large radius	R =	1.0 - 1.5 x Do	Do
Small radius	r =	30mm - 50mm	Do/30

Designation	ENG	Curved disc	Hemispherical head
	DE	Gewölbte Scheibe	Halbsphärischen Boden
	FR	Calotte sphérique	Fond hemisphérique
Fabrication standards	DE		
	FR		
	INT		
Large radius	R =	0.8 - 1.5 x Do	0.5 x Do
Small radius	r =	0	0

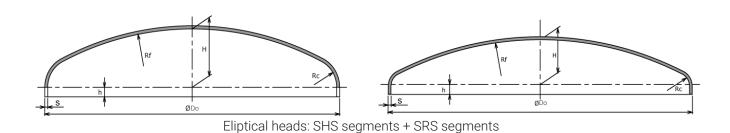
1.1 Vessel heads

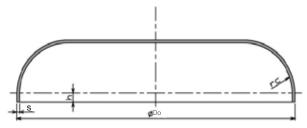
Notes (Not valid for the hemispherical head type)

- The details above are tankbuilders' information.
 These R- and r-values are defined as inside radiuses.
 For our fabrication we have to add the steel thickness R fab = R + s
 R fah = r + s
- The second layer in a double-layer system can never be one of the types above.
 Specify simply as second layer and it will be fabricated as fitting upon the first layer or calculate Do and radiuses starting from the first layer.

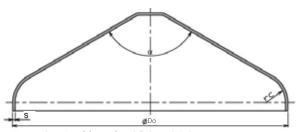
Thanks to decades of experience and specialised calculation programmes, we are able to produce fitted FOAMGLAS® insulation for every type of vessel head, regardless being standardized or custom, typical or combined.

FOAMGLAS® prefabricated elements that we deliver can be:

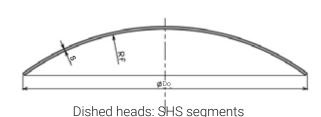




flat heads: SRS segments + FOAMGLAS® slabs



Conical heads: SRS + CSG segments



S #Do

Hemispherical heads: SHS segments

1.2 Elbows

Elbow radiuses according to ANSI B16.9

			ANSI B16.9	ANSI B16.28
	Diameter		Long radius	Short radius
DN	inch	mm	R= 1,5 D	R= 1,0 D
15	0,5	21	38	
20	0,75	27	38	
25	1	34	38	25
32	1,25	42	48	32
40	1,5	48	57	38
50	2	60	76	51
65	2,5	76	95	64
80	3	89	114	76
	3,5	102	133	89
100	4	114	152	102
		127	172	114
125	5	140	191	127
150	6	168	229	152
200	8	219	305	203
250	10	273	381	254
300	12	324	457	305
350	14	356	533	356
400	16	406	610	406
450	18	457	686	457
500	20	508	762	508
550	22	559	838	559
600	24	610	914	610
650	26	660	991	
700	28	711	1067	
750	30	762	1143	
800	32	813	1219	
900	36	914	1372	

1.3 Reducers

Concentric and eccentric reducers according to ANSI B16.9

DN	Inch	mm	Length (mm)	
20 x 15	0,75 x 0,5	27 x 21	20	
20 x 10	0,75 x 3/8	27 x 17	38	
25 x 20	1 x 0,75	34 x 27	51	
25 x 15	1 x 0,5	34 x 21	51	
32 x 25	1,25 x 1	42 x 34		
32 x 20	1,25 x 0,75	42 x 27	51	
32 x 15	1,25 x 0,5	42 x 21		
40 x 32	1,5 x 1,25	48 x 42		
40 x 25	1,5 x 1	48 x 34	64	
40 x 20	1,5 x 0,75	48 x 27	04	
40 x 15	1,5 x 0,5	48 x 21		
50 x 40	2 x 1,5	60 x 48		
50 x 32	2 x 1,25	60 x 42	76	
50 x 25	2 x 1	60 x 34	70	
50 x 20	2 x 0,75	60 x 27		
65 x 50	2,5 x 2	76 x 60		
65 x 40	2,5 x 1,5	76 x 48	89	
65 x 32	2,5 x 1,25	76 x 42	83	
65 x 25	2,5 x 1	76 x 34		
80 x 65	3 x 2,5	89 x 76		
80 x 50	3 x 2	89 x 60	89	
80 x 40	3 x 1,5	89 x 48	65	
80 x 32	3 x 1,25	89 x 42		
90 x 80	3,5 x 3	102 x 89		
90 x 65	3,5 x 2,5	102 x 76		
90 x 50	3,5 x 2	102 x 60	102	
90 x 40	3,5 x 1,5	102 x 48		
90 x 32	3,5 x 1,25	102 x 42		

DN	Inch	mm	Length (mm)	
100 x 90	4 x 3,5	114 x 102		
100 x 80	4 x 3	114 x 89		
100 x 65	4 x 2,5	114 x 76	102	
100 x 50	4 x 2	114 x 60		
100 x 40	4 x 1,5	114 x 48		
125 x 100	5 x 4	140 x 114		
125 x 90	5 x 3,5	140 x 102		
125 x 80	5 x 3	140 x 89	127	
125 x 65	5 x 2,5	140 x 76		
125 x 50	5 x 2	140 x 76		
150 x 125	6 x 5	168 x 140		
150 x 100	6 x 4	168 x 114		
150 x 90	6 x 3,5	168 x 102	140	
150 x 80	6 x 3	168 x 89		
150 x 65	6 x 2,5	168 x 76		
200 x 150	8 x 6	219 x 168		
200 x 125	8 x 5	219 x 140	152	
200 x 100	8 x 4	219 x 114	152	
200 x 90	8 x 3,5	219 x 102		
250 x 200	10 x 8	273 x 219		
250 x 150	10 x 6	273 x 168	179	
250 x 125	10 x 5	273 x 140	178	
250 x 100	10 x 4	273 x 114		

1.3 Reducers

Concentric and eccentric reducers according to ANSI B16.9

DN	Inch	mm	Length (mm)	
300 x 250	12 x 10	324 x 273	, ,	
300 x 200	12 x 8	324 x 219		
300 x 150	12 x 6	324 x 168	203	
300 x 125	12 x 5	324 x 140		
350 x 300	14 x 12	356 x 324		
350 x 250	14 x 10	356 x 273	330	
350 x 200	14 x 8	356 x 219	330	
350 x 150	14 x 6	356 x 168		
400 x 350	16 x 14	406 x 356		
400 x 300	16 x 12	406 x 324	356	
400 x 250	16 x 10	406 x 273	330	
400 x 200	16 x 8	406 x 219		
450 x 400	18 x 16	457 x 406		
450 x 350	18 x 14	457 x 356	381	
450 x 300	18 x 12	457 x 324	201	
450 x 250	18 x 10	457 x 273		
500 x 450	20 x 18	508 x 457		
500 x 400	20 x 16	508 x 406	508	
500 x 350	20 x 14	508 x 356	308	
500 x 300	20 x 12	508 x 324		
550 x 500	22 x 20	559 x 508		
550 x 450	22 x 18	559 x 457	508	
550 x 400	22 x 16	559 x 406	308	
550 x 350	22 x 14	559 x 356		
600 x 550	24 x 22	610 x 559		
600 x 500	24 x 20	610 x 508	508	
600 x 450	24 x 18	610 x 457	308	
600 x 400	24 x 16	610 x 406		

DN	Inch	mm	Length (mm)
650 x 600	26 x 24	660 x 610	<u> </u>
650 x 500	26 x 22	660 x 559	610
650 x 450	26 x 20	660 x 508	610
650 x 400	26 x 18	660 x 457	
700 x 650	28 x 26	711 x 660	
700 x 600	28 x 24	711 x 610	610
700 x 550	28 x 22	711 x 559	010
700 x 500	28 x 20	711 x 508	
750 x 700	30 x 28	762 x 711	
750 x 650	30 x 26	762 x 660	610
750 x 550	30 x 24	762 x 610	010
750 x 500	30 x 22	762 x 559	
800 x 750	32 x 30	813 x 762	
800 x 700	32 x 28	813 x 711	610
800 x 650	32 x 26	813 x 660	010
800 x 600	32 x 24	813 x 610	
850 x 800	34 x 32	864 x 813	
850 x 750	34 x 30	864 x 762	610
850 x 700	34 x 28	864 x 711	010
850 x 650	34 x 26	864 x 660	
900 x 850	36 x 34	914 x 864	
900 x 800	36 x 32	914 x 813	
900 x 750	36 x 30	914 x 762	610
900 x 700	36 x 28	914 x 711	
900 x 650	36 x 26	914 x 660	

1.4 Flanges

	Diameter		Class	i 150	Class 300	
DN	inch	mm	Diam. mm	Length mm	Diam. mm	Length mm
15	0.5	21	89	48	96	53
20	0.75	27	99	53	118	57
25	1	34	108	56	124	62
32	1.25	42	118	57	134	65
40	1.5	48	127	62	156	69
50	2	60	153	64	165	70
65	2.5	76	178	70	191	77
80	3	89	191	70	210	80
100	4	114	229	76	254	86
125	5	140	254	89	280	99
150	6	168	280	89	318	99
200	8	219	343	102	381	112
250	10	273	407	102	445	118
300	12	324	483	114	521	131
350	14	356	534	127	585	143
400	16	406	597	127	648	146
450	18	457	635	140	712	159
500	20	508	699	145	775	162
600	24	610	813	152	915	169

	Diameter		Clas	s 600	Clas	s 900
DN	inch	mm	Diam. mm	Length mm	Diam. mm	Length mm
15	0.5	21	95	59	121	67
20	0.75	27	118	63	130	76
25	1	34	124	68	149	79
40	1.5	48	156	76	178	89
50	2	60	165	79	216	108
80	3	89	210	89	242	108
100	4	114	273	108	292	121
150	6	168	356	124	381	146
200	8	219	419	140	470	168
250	10	273	508	159	546	190
300	12	324	559	162	610	206
350	14	356	603	171	642	219
400	16	406	686	184	705	222
450	18	457	743	190	788	235
500	20	508	813	197	857	254
600	24	610	940	209	1042	298

1.5 Valves

	Diameter		Class	150	Class	s 300
DN	inch	mm	Diam. mm	Length mm	Diam. mm	Length mm
40	1.5	48	127	178	156	203
50	2	60	153	191	165	232
65	2.5	76	178	203	191	257
80	3	89	191	216	210	298
100	4	114	229	241	254	321
125	5	140	254	267	280	397
150	6	168	280	279	318	419
200	8	219	343	305	381	435
250	10	273	407	343	445	473
300	12	324	483	368	521	518
350	14	356	534	394	585	778
400	16	406	597	419	648	854
450	18	457	635	445	711	930
500	20	508	699	470	775	1010
600	24	610	813	521	915	1114

	Diameter		Class	s 600	Class 900	
DN	inch	mm	Diam. mm	Length mm	Diam. mm	Length mm
40	1.5	48	156	240	178	303
50	2	60	165	295	216	371
80	3	89	210	359	242	384
100	4	114	273	435	292	460
150	6	168	356	562	381	613
200	8	219	419	663	470	740
250	10	273	508	790	546	841
300	12	324	559	841	610	968
350	14	356	603	892	642	1038
400	16	406	686	994	705	1140
450	18	457	743	1095	788	1232
500	20	508	813	1200	857	
600	24	610	940	1406	1042	



Pittsburgh Corning, LLC One Owens Corning Pkwy Toledo, OH 43659

For web-based Sales and Technical Service inquiries, please visit www.foamglas.com

To contact by phone or email:

Industrial & Commercial Sales

Americas

+1 800 327 6126

Asia-Pacific

Singapore: +65 9635 9184 China: +86 (0) 21 6101 7179 Japan: +81 3 6365 4307

Europe, Middle East & Africa

+32 13 661 721

Technical Services

Americas & Asia Pacific

+1 800 327 6126

Foamglastechnical@owenscorning.com

Europe, Middle East & Africa

+32 13 611 468

Industry.tech@owenscorning.com

European Industry contacts

Country	Phone	Email
Belux	+32 471 80 60 13	industry.be@owenscorning.com
Central Europe & Africa	+32 13 355 925	industry.emea@owenscorning.com
Czech Republic	+420 731 138 978	industry.cz@owenscorning.com
France	+33 673 191 766	industry.fr@owenscorning.com
Germany, Switzerland, Austria	+49 367 972 730 128	industry.de@owenscorning.com
Italy	+39 345 3298 822	industry.it@owenscorning.com
Middle East	+971 50 652 84 74	industry.ae@owenscorning.com
Scandinavia / Nordic	+47 22 556 644	industry.no@owenscorning.com
Spain - Portugal	+ 351 965 80 24 31	industry.es@owenscorning.com
The Netherlands	+31 622 540 623	industry.nl@owenscorning.com
United Kingdom - Ireland	+44 7789 507 094	industry.uk@owenscorning.com

The information contained herein is accurate and reliable to the best of our knowledge. But, because Pittsburgh Corning LLC has no control over installation workmanship, accessory materials or conditions of application, NO EXPRESSED OR IMPLIED WARRANTY OF ANY KIND, INCLUDING THOSE OF MERCHANTABILITY OR FITNESS FOR A PARTICULAR PURPOSE, IS MADE as to the performance of an installation containing Pittsburgh Corning LLC products. In no event shall Pittsburgh Corning LLC be liable for any damages arising because of product failure, whether incidental, special, consequential or punitive, regardless of the theory of liability upon which any such damages are claimed. Pittsburgh Corning LLC provides written warranties for many of its products, and such warranties take precedence over the statements contained