**Product portfolio** 

We know washrooms. For all your design and budget requirements.





# We know washrooms.

After 120 years of innovation in partnership with our customers, we're still passionate about setting new standards of design, value, performance and reliability.

At Venesta, we live and breathe washrooms. Ever since the early days, innovation has been our inspiration, and product excellence our goal. With a commitment to setting the benchmark for design and performance, we've partnered with our clients in creating solutions that they can rely on to satisfy the most challenging and demanding of briefs.

Today, our expert knowledge and pioneering attitude have inspired our new range of commercial toilet cubicle and washroom systems. On the following pages you'll discover great product choice, value for money and uncompromising quality. As customer care is so important to us, you'll find we're breaking new ground in customer service too.

We invite you to see for yourself.

2 Venesta Introduction 3 Vene

# We know our customers.

From tailor-made design excellence to dedicated support and responsive service, everything we do is focused on you and what you need to get the job done.

# Your guarantee of quality

At Venesta, quality underscores everything we do. Our design team is dedicated to providing solutions that inspire, delight and perform superbly, even in the most demanding of environments.

All of our fittings are designed to suit our clients' specific requirements.

Each component is considered in detail, in terms of both visual appearance and functionality. The same integrity applies in the way we select materials.

Our research and development team is continually raising the design benchmark and no product is launched without extensive testing. In fact, we've been at the forefront of industry invention for many years and have pioneered countless innovations.

# Durable and fit for purpose to suit your demands

Everyone expects a product that's fit for purpose but for Venesta, all of our products come with a rock solid 10 year guarantee. We make it our business to really understand your needs before providing the appropriate solution. That way we can be sure you're getting the right product for the job. Fit for purpose also means high standards of durability.

# Simple to install to make your life easier

Because we want to make your life as easy as possible, installation is at the forefront of our mind when we're creating new products. With simplicity built into every solution and thorough fixing instructions provided, we can ensure your washroom will be built and ready for use in the shortest of time frames. But don't forget, if you do experience any difficulties, our customer service team is here to resolve any issues quickly and efficiently.

# A team of experts focused on fulfilling your needs

At Venesta, we've built a team of people who are genuinely passionate about what they do. Many of us have been with the company for years and have built up a wealth of experience and product knowledge. We have CAD technicians to help with your drawings, project management professionals to ensure everything is on budget and on time, manufacturing experts who have a fine eye for detail and a friendly team that's committed to your total satisfaction.

# Equality Act 2010 compliant for your reassurance

At Venesta, we're an authority on Equality Act 2010 compliance. From access, to colours and finishes, we offer products that are fully compliant. What's more, because we understand the Equality Act 2010 inside out, we can provide an unrivalled level of support and advice, should you need it.

# The UK's first panel manufacturer to achieve 0% board waste to landfill

In 2019 we were extremely proud to announce that we achieved our target of 0% board waste going to landfill, with the help of our £1M state-of-the-art, 1.75MW, on-site biomass burner.

The heat generated from our burner provides heating to our entire manufacturing facility and office buildings, self-sufficiently, from waste offcuts.

As a manufacturer we're making the most of every portion of the materials that we use and are continually searching for ways to reduce energy consumption across all of our facilities. We know our responsibility and Venesta is totally committed to making a positive impact on the environment.









# 01 A friendly team of experts

We're genuinely passionate about what we do and enjoy sharing our wealth of experience and product knowledge with you.

## 02 A fine eye for detail

Our team is committed to your total job satisfaction, and that means getting every detail right, every time.

# 03 Our responsibility to the environment

The heat generated from our biomass burner provides heating to our entire manufacturing facility and office buildings from waste offcuts.

# 04 Quality materials

No product is launched without extensive testing and all materials are selected for quality and durability.

# We know good service.

# The quality of our products is only half the story. We know that excellent service can make all the difference to your satisfaction.

### Our 7-stage service plan

Whether it's a simple vanity unit or an extensive refit, you'll always find we go the extra mile to ensure you're happy. Here's our 7-stage service plan.

### Stage 1

### **Specification**

Our dedicated team of Specification Managers will help you choose the most cost effective and suitable products for your project without compromising on aesthetics and quality. To help you, our NBS specification writing service is available free of charge to guide you through all the detail. With our remote specification service, the process is quick and easy. Simply send over your drawings and your local Specification Manager will provide you with a comprehensive specification tailored to your project. Remember, whenever you need advice of any kind, just call our helpful sales team, who can also provide you with product literature and samples.

# Stage 2

### **Estimating**

Our estimating service levels have never been stronger; it's our aim to never deliver a late quotation. We pride ourselves on our attention to detail, so our comprehensive quotations always give the most detailed breakdowns of materials and prices. Don't forget, our dedicated technical helpline is here to give you technical support on all our products at any stage of the estimating and ordering process.

# Stage 3

Once your order is placed, our highly skilled CAD Technicians will prepare layout drawings. At this stage, you'll be given a dedicated CAD Technician to work with you throughout your project. Everything from dimensions, colours and drawings can be sent for your approval prior to manufacture.

# Stage 4

### Manufacture and delivery

We're committed to delivering your order as soon as we possibly can, wherever you are in the World. With that in mind, we've invested \$5m in state of the art machinery - allowing us to streamline our manufacturing process to make it more efficient than ever before, 100% on time, in full with no errors is our aim and we monitor our performance closely to ensure we can deliver on this.

# Stage 5

# Installation

Our highly responsive technical helpline is here to give you technical support throughout the installation process. It's worth remembering that although we're a supply only company, if you need fitting too, there are Accredited Installers we can recommend who have vast experience installing our products. Accredited Installers undergo a rigorous training and approval process so you can be assured of a top quality job.

### Stage 6

### After sales support and spares

Once your products have been delivered, we'll give you your own dedicated point of contact to efficiently deal with all your after sales needs. Attentive and highly empathetic to your needs, they'll ensure you're completely happy at all times with our service.

### Stage 7

### Spares website

Our spares website has been created to make it as easy as possible for you to purchase spare items for your Venesta products. Whether it's a toilet cubicle lock, a pedestal leg, headrail end caps, washroom cubicle hinges or door buffers, it's easy to find what you are looking for on our Venesta spare parts website www.venesta-spares.co.uk.

One final thing, at Venesta, we appreciate customer feedback; it helps us to ensure we can continue to improve what we do in line with your needs. So, if you have any comments on our products or service, we want to hear them. You can call us on 01474 353333.

and samples.

# 02 Technical drawings

will talk through your for your project.



# 01 Sample service

Our helpful sales team can provide you with product literature

Everything from dimensions, colours and drawings can be sent for your approval prior to manufacture.

### 03 Dedicated technical helpline


When you're ready to specify, our dedicated technical helpline offers you all the technical support you need.

### 04 Design team

A specification manager washroom requirements to help you choose the most suitable products







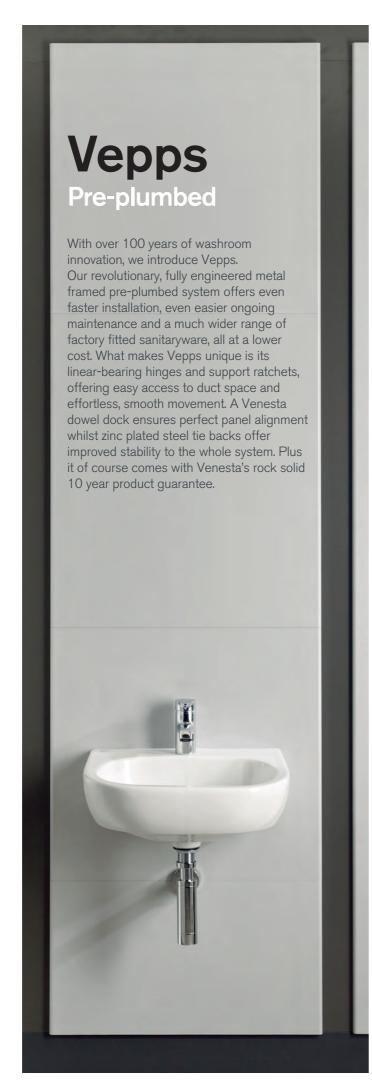


# We know panelling.

At Venesta, we're renowned for our innovations in panelling. From our Venesta Engineered Pre-Plumbed System Vepps, to our cost-effective Rapiduct system, we have a fit for purpose solution to suit your needs.

# Panelling

We know that every design scheme is different, so we've created three different solutions, each one carefully designed and manufactured with you in mind. Whether you need a made to measure, ready to install integrated system, or a basic, excellent value alternative, you can find it here.



# Frameduct

# Non-plumbed

If you're looking for a sturdy, metal-framed panelling system but want the choice of specifying your own sanitaryware, then Frameduct is the ideal solution. It's made to measure and features a click-fix mechanism so it's quick and easy to install. Frameduct can be specified with any Venesta cubicle or vanity system.



# Timber-framed

Simple, functional and highly costeffective, this panelling system is flexible enough to suit any cubicle range. Unlike the other panelling options, Rapiduct is constructed onto a timber-frame, not supplied by Venesta, and is designed for vour own build and installation. You can specify Rapiduct with any Venesta cubicle or vanity system.



# Your checklist to make specifying easy.

From education to retail, healthcare to industrial, Venesta has a proven track record of supplying high quality panelling systems for the most demanding environments.

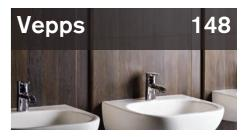








To help you choose the right system for you, we've put together this at-a-glance benefits checklist.			
		ţ	+
	Vepps	Frameduct	Rapiduct
	Vek	Fra	Rar
Factory fitted sanitaryware	•		
Choice of pre-plumbed WC suites, urinals, basins and vanity units	•		
Fully tested sanitaryware	•		
Speedy installation	•	•	•
Factory assembled, guaranteeing a quality product and finish	•	•	
Unique click-fix metal frame	•	•	
Metal framework, impervious to water	•	•	
Product longevity	•	•	•
Suitable for use with all types of sanitaryware		•	•
Lockable duct panel option	•	•	•
Conceals plumbing and services (wastes and traps)	•	•	•
Provides easy access for maintenance	•	•	•
Choice of board types and edge details, providing an offering to suit any application	•	•	•
Universal – it complements any cubicle range	•	•	•
10-year product guarantee	•	•	•
Venesta linear-bearing hinge and panel support ratchets			







# A solution tailored to your needs

# Vepps

The choice for efficient and easy installation, Vepps is the ultimate made to measure metal, pre-plumbed system, perfect for whatever sector you're working in.

### Frameduct

Our made to measure, ready to install metal, non-plumbed system has all the cutting edge features you need, but gives you the flexibility to choose your own sanitaryware.

# Rapiduct

As the best quality, low-cost choice, Rapiduct offers you a well-crafted, functional system and the flexibility to choose your own sanitaryware.








# You need a wide choice of high quality sanitaryware.

From cutting-edge, designer sanitaryware to simple, budget options, our partnerships with Armitage Shanks, Ideal Standard and SanCeram give you the flexibility to choose industry leading products to complement your washroom.



- **01** Vepps panel in Iceberg with Marden 525 wall hung basin and Aquarius A45 tap.
- **02** Unity HPL cubicles in Iceberg, Vepps panels in Iceberg with Chartham back to wall WC.
- **03** Vepps panels in Iceberg with Marden concealed trap urinal and sensor flush.

### Main image

Vepps panels in Wenge with Jasper Morrison basins and Jasper Morrison single lever mixer taps, Vepps panels in New England with Jasper Morrison urinals.

# **Vepps** Sanitaryware



**Jasper Morrison back to wall WC\*** E622101



Contour 21+ back to wall WC S0439HY 410mm height S0440HY raised height



Sandringham 21 back to wall WC E897401



Concept back to wall WC with Aquablades Sandringham wall hung WC\*



Requires Vepps WC Carrier



Jasper Morrison wall hung WC\* Requires Vepps WC Carrier



Contour 21+ wall hung WC S0443HY Requires Vepps WC Carrier



**Concept wall hung WC with Aquablades** E047301 Requires Vepps WC Carrier



Contour 21+ 46cm height back to wall WC S0437HY 700mm projection S0438HY 750mm projection



Contour 21 schools back to wall WC S304601 305mm height S304701 355mm height



**Jasper Morrison urinal** E621501 580mm height



Contour HygenIQ urinal



Contour urinal S611001 665mm height



Sanura 50cm urinal bowl S6100(01) 500mm height



Urinal division Vitreous China with hanger and screw

\*Could incur extended lead times, please contact our friendly sales team for further information

# **Vepps** Sanitaryware



**Jasper Morrison 500mm vessel basin\*** E621001 no tap hole



**Concept 430mm vessel basin** E803901 1 tap hole\*



Stainless steel fully inset basin\* 9S30047PO no tap hole



White Integrated Solid Surface basin\* 0V10000 no tap hole



Cherwell 21 undermount basin S268701 38cm no tap hole



Sandringham 21 500mm fully inset basin\*
E895201 1 tap hole
E895401 2 tap hole



**Orbit 21 550mm fully inset basin** S248601 1 tap hole S248801 2 tap holes



Jasper Morrison 550mm semi-recessed E620601 1 tap hole



Concept 450mm semi-recessed basin E797901 1 tap hole





Profile 21 500mm semi-recessed basin S249201 1 tap hole S249401 2 tap holes



Sandringham 21 500mm semi-recessed basin E895801 1 tap hole



Portman 21 500mm panel mounted basin S230801 left tap hole\* S225401 right tap hole S231101 Centre tap hole



Portman 21 400mm panel mounted basin S215901 left tap hole S231401 right tap hole



Contour 21 370mm panel mounted basin S212201 centre tap hole S2473(01) left tap hole S2474(01) right tap hole



Contour 21 500mm panel mounted basin



Contour 21+ 50cm back outlet basin (HBN 00-10 HTM64)

\*Could incur extended lead times, please contact our friendly sales team for further information

# **Vepps** Brassware



Sensorflow 21 compact deck mounted A4852AA mains A4853AA link



V-epps Brassware

Sensorflow 21 basin mounted electronic spout A4171AA mains A4172AA link



Contour lever thermo A4131AA flexi tails A4169AA copper tails



Avon basin mixer B8263AA flexitails B8861(AA) 1 tap hole copper tails



Piccolo 21 washbasin mixer 1 hole single lever\*



Avon bib wall mounted tap\*



Sensorflow 21 compact wall spout 23cm A4849AA Mains A4850AA Link



Silver single lever vessel

basin mixer\*

E0069AA


Avon 21 pillar taps



Piccolo 21 pillar taps



Sandringham pillar taps



Sandringham 21 lever pillar B9881AA pair



Markwik lever bib taps\* S8270AA



Markwik 21+ wall mounted thermo mixer with time flow sensor A6737AA Fixed spout A6684AA Detachable spout S8239NU sterilising kit for

hospital mixer



thermo mixer A6060AA / S8239NU sterilising kit for hospital mixer A6682AA Detachable spout A6735AA Fixed spout





Sensorflow WC flush S358967 6 litre flush S359967 4 or 4.5 litre flush



Sensorflow urinal flush
A7002AA high pressure link
A7001AA high pressure mains
A7059AA low pressure link
A7058AA low pressure mains



Armitage Shanks unbranded dual flush plate S4399AA chrome plated S4504MY stainless steel




Pneumatic panel mounted palm push button S4513MY stainless steel



Pneumatic panel mounted finger push button S4512MY stainless steel



**Chrome plated lever** C03SN20CP



**Shower in a box** S6933MY



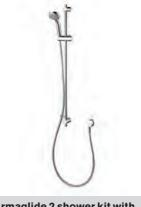
Sensorflow 21 shower control\* A4185AA mains A4186AA link



Contour 21 push button shower valve B8266AA chrome plated



**Anti vandal fixed shower head** A5452AA



Armaglide 2 shower kit with single function handspray 900mm rail and 1800mm smooth hose B9306



Contour 21 Built-in Sequential Shower mixer A4129AA



**01 Doc M Shower Room Pack** S6960 White, Blue, Grey, Charcoal, Stainless Steel



**O2** Doc M Contour 21+ back to wall pack with lever operated cistern, grab rails, seat and hinged arm support with toilet roll holder S0685 White, Blue, Grey, Charcoal, Stainless Steel\*, Red\*

\*Could incur extended lead times, please contact our friendly sales team for further information



Langley back to wall WC LLWC102



**Langley Curve back to wall WC**LLWC122

Marden back to wall WC
MDWC102





Chartham Beyond back to wall rimless WC CHWC121



Shenley back to wall children's Chartham Healthcare wall pan SHWC101



hung WC CHWC117 700mm projection Requires Vepps WC Carrier



Chartham back to wall WC CHWC102



Chartham rimless back to wall WC CHWC103 Comfort height CHWC104 480mm high



Langley wall hung WC Requires Vepps WC Carrier



Langley Curve wall hung WC LLWC121 Requires Vepps WC Carrier



Langley concealed trap urinal



Marden concealed trap urinal



Chartham exposed trap urinal



Marden waterless urinal



Marden wall hung WC MDWC101 Requires Vepps WC Carrier



Chartham wall hung WC Requires Vepps WC Carrier



**Chartham Beyond wall hung** rimless WC CHWC122



Chartham 480mm height back to wall WC CHWC105 700mm projection CHWC106 750mm projection



**Langley Waterless Urinal** 



**Urinal separator** CHUR107

# **Vepps** Sanitaryware



**Chartham countertop basin CTH** CHWB112



**Langley round under counter basin 400** LLWB107 no tap hole



Marden 560mm under counter basin



Shenley countertop basin SHWB103 centre tap hole SHWB104 2 tap hole



**Langley semi-recessed basin 500** LLWB104 centre tap hole



Marden semi-recessed CTH basin 520 MDWB105 centre tap hole



Chartham semi-recessed basin 450 CHWB109 right tap hole CHWB108 2 tap hole



Shenley slim semi-recessed basin 400 SHWB105 right tap hole SHWB1062 tap hole



Marden square semi-recessed basin



**Langley wall hung basin 400** LLWB101 centre tap hole



Langley wall hung basin LLWB109 centre tap hole 500 LLWB110 centre tap hole 600



**Marden wall hung basin 525** MDWB103 centre tap hole



Marden wall hung basin 420 MDWB101 centre tap hole



**Chartham wall hung basin 450** CHWB104 centre tap hole CHWB103 2 tap hole



Chartham wall hung back outlet clinical basin 500 CHWB107 no tap hole



**Chartham wall hung basin 380** CHWB101 left tap hole CHWB102 right tap hole



Chartham wall hung basin 500 CHWB105 right tap hole



Marden cloakroom wall hung basin MDWB114 1 tap hole

# **Vepps** Brassware



**Langley vessel basin** LLWB108 no tap hole

Langley oval vessel basin

Chartham cleaners sink




Marden vessel basin MDWB111 - Central tap hole MDWB112 - No tap holes

Vepps Sanitaryware




**Langley round vessel basin** LLWB122



Langley rectangluar vessel basin LLWB121



Chartham Beyond vessel basin





Hartley deck mounted mono basin mixer tap HABW101 - Chrome



SanCeram Thermostatic closing mixer with temperature adjustment sequential TMV3 mixer tap-flexi tails SCBW120 SCBW115 Copper tail pack SCBW106



SanCeram Basin mounted self Vision self closing mixer



Insignia mixer INS113



Adore basin mixer



Adore mini basin mixer



Swoop luxury lever mono basin mixer PTW



Swoop luxury tall mono basin mixer for vessel basin





Hartley deck mounted mono basin mixer tap HABW101N - Brushed nickel



Hartley deck mounted mono basin mixer tap HABW101B - Matte black



Hartley mono basin mixer

# **Vepps** Brassware



Hartley mono vessel basin mixer HABW102N - Brushed nickel



V-epps Brassware

Hartley mono vessel basin mixer HABW102B - Matte black



**Hartley mono basin mixer tap** HABW103 - Chrome



Hartley mono basin mixer tap HABW103N - Brushed nickel



Hartley mono basin mixer tap



Insignia lever pillar



**DLT** short lever pillar



Self closing pillar



Contemporary press action taps Aquarius A45\*





SanCeram deck mounted



Deva deck mounted sensor tap



Deva deck mounted temperature adjustment sensor SENSOR6BT



SENSOR3D



Wall mounted sensor tap Deva sensor tall vessel basin



DVS Aquarius wall mounted 150mm tap spout AT02001




Deva lever action bib taps



Deva 6" lever handles




HBN lever operated tap SCBW111 fixed spout SCBW122 removable spout SCBW117 HBN tap purge kit



HBN thermostatic sensor tap SCBW112 fixed spout SCBW123 removable spout SCBW117 HBN tap purge kit SCBW116 Transformer to mains power



# **Vepps** Fittings



Thomas Dudley sensor flush
CIST108 Single (Battery)
CIST109 Dual (Battery)
CIST110 Mains transformer option



VeeppasFilithings

Electroflo urinal sensor URIN108 Battery URIN109 Mains



Miniflo dual flush plate CIST104 Dual push button flush CIST103 Single push button flush



Concealed dual flush cistern with oyster push button



Miniflo palm push flush



Miniflo metal single flush



dual flush




Thomas Dudley standard lever, Thomas Dudley dimple lever, dual flush



Sequential lever operated concealed shower valve SHWR112



Deva Vision thermostatic valve Inta push button shower valve





Anti-vandal shower head SHWR124





Anti-vandal fixed shower head SHWR118 SanCeram grab rail based shower kit, White SHWR115




SanCeram Doc M shower pack concealed SCDMSHCWH White SCDMSHCBL Blue



Doc M pack, back to wall SCDMBTWLB Left hand blue SCDMBTWRB Right hand blue SCDMBTWLW Left hand white SCDMBTWRW Right hand white

SCDMBTWLG Left hand grey SCDMBTWRG Right hand grey SCDMBTWLSS Left hand stainless steel SCDMBTWRSS Right hand stainless steel



# You need speedy installation.

Our design team created Vepps to ensure that's what you get. There are four easy steps to installation, so you can be up and running in the shortest possible time frame, with a guaranteed quality finish.



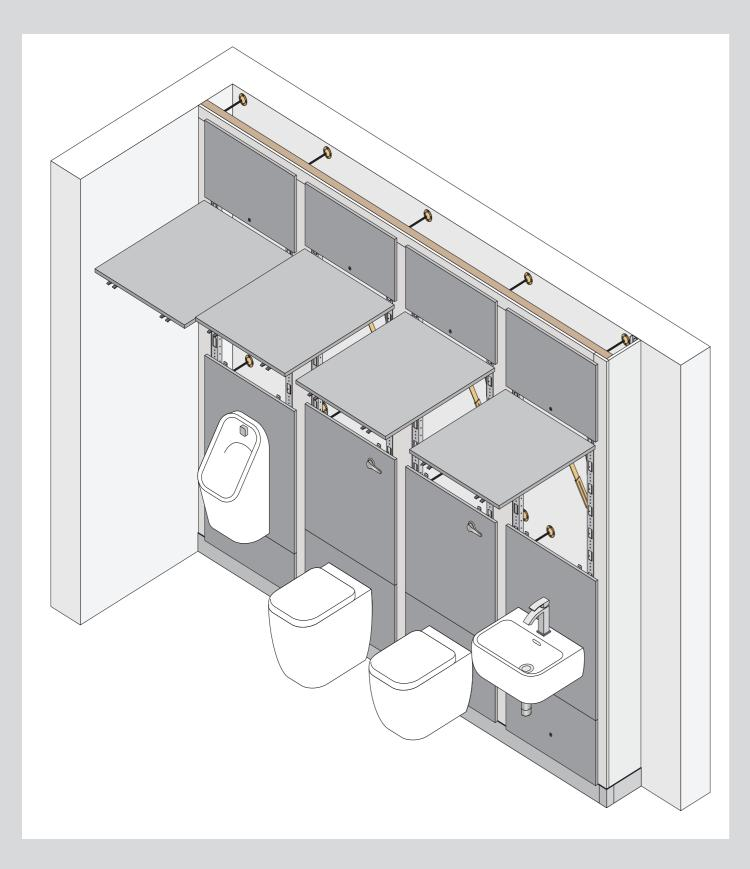
- **01** Once the site has been prepared, fix the aluminium docking frame to the wall, ceiling and floor.
- O2 Click-fix the first Vepps unit onto the frame and slide into position. Open the mid panel to a fully hinged position. Attach a vertical flashgap to the frame on either side of the unit, screw-fixing to the frame from the face. Fix tie back to the wall. Repeat until all units are in place.
- **03** Once all the units are in position, connect the plumbing and services.
- O4 Simply close the hinged panel and attach the top and bottom panels of the unit. Installation complete.

- 30 minute installation
- 30 minute installation
- 10 minute installation\*
- 5 minute installation

The comparisons given between Vepps, Frameduct and Rapiduct are a guide and are designed to help you choose the right product for your project.

\* Dependent on brassware.

# **Technical** Specifying Vepps



# **Dimensions**

# Maximum ceiling height

MFC 3000mm 3000mm HPL 3000mm SGL

Maximum heights subject to change with woodgrain colours.

Bespoke heights available.

### Skirting/baserail height

100mm (other skirting heights achievable by site packing the baserail).

# Top flashgap

50mm

Panel shelf heights are 1200mm as standard, excluding shower units.

## Hinged panels

Hinged and lockable panels available up to 850mm width.

# Sanitaryware



Fitted sanitaryware has been specially engineered to give you the highest quality finish.

WCs **Basins Urinals Showers**  **Baths** Squat pans Cleaners sinks

Healthcare items

Wash troughs

# Performance

Available in six material options, Vepps is suitable for every type of wet or dry environment, allowing you to specify the most appropriate panel option to meet the site requirements and your budget.

### **MFC**

For dry environments with low risk of vandalism. Panels are manufactured from 18mm nominal thickness high performance moisture-resistant melamine faced chipboard. Edges lipped with ABS.

### HPL

For more heavily used washrooms, panels are heat, scratch and impact resistant, Manufactured from moisture-resistant chipboard faced with high pressure laminate, panels are 18mm nominal thickness. Edges lipped with ABS. Post-formed vertical edge option available.

Solid grade laminate is extremely resistant to impact and all surfaces are impervious to water. Panels are 13mm nominal thickness with polished black radiused edges.

# ColourCoat

Panels are 18mm nominal thickness MDF sprayed with a coat of primer and finished with 20% high gloss pigmented lacquer.

### ColourCoat High Gloss

Panels are 18mm nominal thickness MDF sprayed with a coat of primer and finished with 20% high gloss pigmented lacquer.

# Veneer

Manufactured from moisture resistant chipboard faced with real wood veneer, panels are 18mm nominal thickness. Edges lipped with matching ABS lipping.

# Detailing

Available in MFC, HPL, SGL, ColourCoat, High Gloss and Veneer.

### Flashgaps

MFC, SGL, ColourCoat, High Gloss and

### Colour finish

MFC. HPL and SGL 37 colours. ColourCoat and High Gloss

10 ColourCoat and High Gloss colours available when specifying Vepps with selected V1 and V2 cubicle ranges. Unlimited ColourCoat and High Gloss options (any classic RAL) when specifying Vepps with selected V3 cubicle ranges.

Wide range of Alpi veneer options (varying price points).

# Edge treatment

MFC and HPL Matching ABS lipping. Post-formed vertical edge option available with HPL.

Polished black radiused edge. ColourCoat and High Gloss Edges are sprayed with a coat of primer and finished with high gloss pigmented lacquer. Veneer

ABS lipping to match. Flashgaps

Flashgaps have unfinished edges except return end flashgaps which will be ABS lipped (or polished if solid grade laminate).

## Docking frame

Headrail, baserail manufactured from extruded aluminium section.

# Subframes

Manufactured from rolled galvanised steel section with aluminium cross brace bars. Subframe installed within aluminium docking frame by click-fix nylon location brackets. Back panels fixed to steel section by metal brackets.

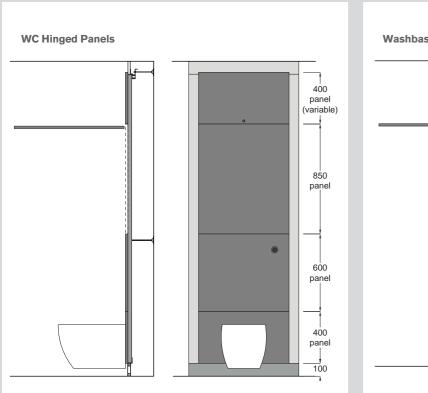
# 90° linear-bearing hinge™

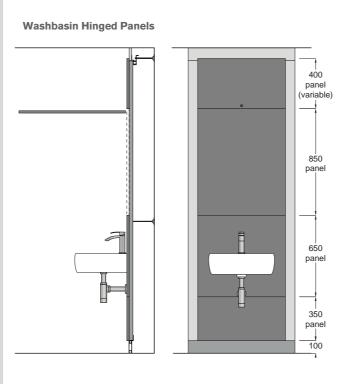
Manufactured from zinc plated steel with chrome plated rivets and black glass filled nylon linear-bearing, set at fixed height of 1950mm.

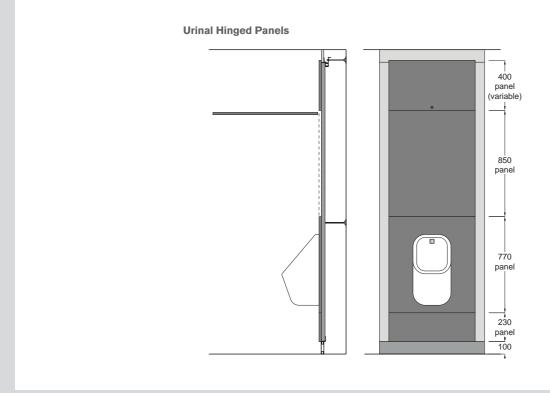
### Panel lock

Manufactured from stainless steel with a polished finish in set positions.

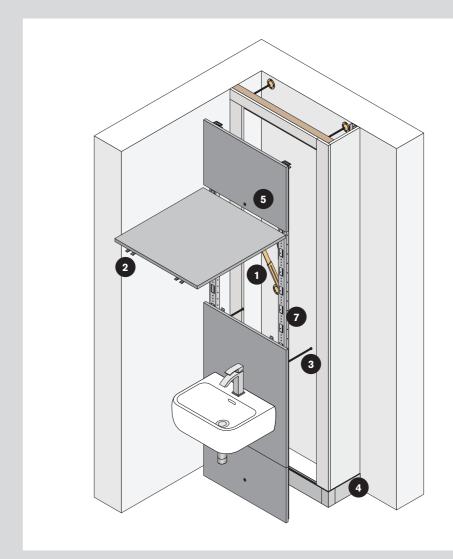
# **Technical** Specifying Vepps

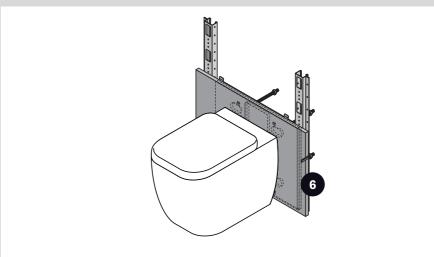






# Secrets of Vepps





# 1. Venesta linear-bearing hinge™

Our precision engineered, high strength linear-bearing hinges and panel support ratchets offer smooth movement and allow panels to be positioned at 10 different heights, all without any gaps between panels. Patent approved.

### 2. Venesta dowel-dock

Designed for strength and perfect panel alignment, our dowel-dock system ensures panels return to their correct position every time. Patent approved.

### 3. Tie backs

Adjustable zinc plated steel tie backs offer a bracing system for improved stability and allow for easier, speedier installation.

# 4. Baserail

Designed in a smooth, modern light Grey powder coated aluminium finish, the Vepps baserail, ensures compatibility with all cubicle ranges and washroom designs.

### 5. Panel lock

We understand the need for added safety without compromised aesthetics. In stainless steel with a tamper proof security key opening, our panel locks are discreet and ensure maximum security.

# 6. Wall hung WC carrier

Our wall hung WC carrier is made from virtually indestructible Solid Grade Laminate. It simply locates into the baserail and is fixed back to the building structure without the need for floor bolts. The assembly has been load tested to 400kgs and complies with BSEN 997.

### 7. Fittings

We understand the need for products that last. That's why all of our metal components are non-ferrous or coated to protect against rusting and corrosion. 170 Vanasta

Panelling Vepps Case Study

### 179 Venest

# Case study Tudor Grange Academy

To meet the rigorous demands of this type of environment, all facilities in our Academy have to be robust, efficient and fit for purpose. Centurion has fulfilled these requirements, and has given an excellent finished appearance in all washroom areas.

Graham Turner, Facilities Manager, Tudor Grange Academy.




The academy has a reputation for excellence and academic achievement and is popular with parents and students alike. In fact, it's always over subscribed. When it came to refurbishment, Facilities Manager, Graham Turner, was looking for a highly robust, high specification cubicle that would be able to withstand the many rigours of this large and busy academy.

Solihull Council, having specified Venesta in the past, chose our Centurion range for the six male and female toilet facilities situated throughout the campus. Centurion combines strength and rigidity with wall channels and pilasters that extend to the floor, obviating the need for pedestals. This gave the academy the long-lasting quality that they were looking for.

Read the full case study at www.venesta.co.uk









218 Venesta Environment 219 Venesta

# We know our responsibility.

Your world is our world. At Venesta, we treat the environment the way we treat our customers, with care and commitment.

### Managing our waste

Targeting zero waste
Waste is an inevitable part of any
manufacturing process, but there are
ways to ensure it doesn't become an
environmental headache. In 2016 we
set ourselves a challenge to reduce and
if possible, totally eliminate our waste.

We are incredibly proud to say that in 2019 we became the first UK washroom manufacturer to achieve our target of 0% board waste to landfill.

A £1M investment into a new, state-of-the-art 1.75MW biomass burner has enabled us to eliminate MDF and HPL board waste; our smaller burner incinerates non-biomass waste like Solid Grade Laminate.

The cost of energy and the issue of carbon emissions are high on our environmental agenda and we are continually searching for ways to reduce energy consumption. Our biomass facility generates enough renewable energy to independently heat our entire manufacturing facility and office buildings.

We know our responsibility and Venesta is totally committed to making a positive impact on the environment. We treat the environment the way we treat our customers, with care and commitment.

### FSC® certification

Take care of the forest
As our customer, you can be confident
that our materials and products have
been checked at every stage of
processing to ensure we are sourcing
from sustainable and ethical sources.

We only purchase wood-based panel products from suppliers who are independently certified from either FSC (Forest Stewardship Council) or PEFC (Programme for the Endorsement of Forest Certification).

Our V3 Veneer range is FSC MIX certified with a full chain of custody available for our customers.

Laminate product materials are supplied to us as an FSC accredited product under 'FSC Controlled Wood'. Certificates are available to our customers upon request to demonstrate this.



Learn about our biomass burner which has helped us acheive 0% board waste to landfill by visiting our video website page.

# Reducing our travel

Decreasing carbon emissions
As part of our ongoing commitment to improve our carbon footprint, we've tasked ourselves with reducing employees' travelling time. All staff are encouraged to use public transport wherever possible and we've installed video conferencing facilities on all of our sites to allow meetings to be held without the need for travel.



The mark of responsible forestry FSC\* C137315





# 01-02 Waste management

Biomass burner turns production waste into factory and office heating.

### 03 Recycling

Wherever possible, all off-cuts are worked back into production for smaller product components.

### 04 Boile

Our biomass burner has helped us achieve our 0% waste to landfill target.

### 05 Recycling

Robotic handling systems ensure maximum board utilisation is achieved.







220 Venesta Environment 22

# We know washrooms. Your partner, every step of the way.

Venesta is passionate about ensuring you get the very best product and service, whatever the size of the project. That's why, from your first enquiry through to installation and beyond, you'll have a team of talented and committed experts working tirelessly to ensure you're happy and satisfied.

At Venesta, we believe it's our people that make the real difference to our business success. Everyone is an expert in their field, from our highly creative CAD team to our efficient and responsive Project Managers and our dedicated manufacturing team. Their experience and professionalism is what underpins the quality of our customer relationships.

# How can we help you?


Our friendly and knowledgeable team is waiting to advise you on your project. Call us on **01474 353333**.

Alternatively, you can see all our products online at **www.venesta.co.uk**. We look forward to working with you.






















# www.venesta.co.uk For help and advice on choosing your washroom, visit our website for a comprehensive guide.

### Our address

1st Floor, Units 19-23, St George's Square, St George's Centre, Gravesend, Kent, DA11 0TA

Telephone 01474 353333

Facsimile 01474 533558

Email marketing@venesta.co.uk

Republic of Ireland Telephone 1 087 147 0981

Facsimile 1 800 931 881

www.venesta.co.uk

www.venesta-spares.co.uk

All rights reserved. No part of this publication may be reproduced in any form or by any means, without the prior permission in writing of Venesta Washroom Systems Limited or as expressly provided by law. Venesta reserves the right to alter or change specifications without notice. Colours reproduced in this brochure are as accurate as the printing processes permit.

Call us, we're here to help. 01474 353333.