

MATCHMASTER is a high quality range of heating valves ideal for when a more robust specification is required. The valve uses a graphite gland packing which can be easily compressed by tightening the gland nut to ensure many years of trouble free operation. There is a wide choice of compression, pushfit and screwed iron connections, as well as drain off options. Straight and angled options are also available.

# **GENERAL SPECIFICATION**



## CERTIFICATION

Produced under a quality management system -ISO 9001:2008. Conforms to BS 2767-10.



# **GUARANTEE**

2 year guarantee from date of purchase against manufacturing defects.



# COLOUR

Finished in chrome or brass.



## CONNECTIONS

Compression, pushfit or screwed iron.



#### **OPERATING PRESSURES**

Tested to a maximum pressure of 10 bar (compression and screwed iron), 3 bar (pushfit).



#### OPERATING TEMPERATURE

Maximum 120°C (compression and screwed iron), 92°C (pushfit).



# DELIVERY

2 - 5 working days.

# DIMENSIONS Wheel Head

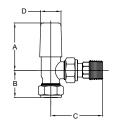
# 10/15mm Angle 15mm Straight (for horizontal mounting)

Model	Α	В	С	D
Model	(mm)	(mm)	n) (mm) (n	(mm)
10/15mm Angle	55.7	31.0	58.0	37.0
15mm Straight	63.5	40.0	56.5	37.0

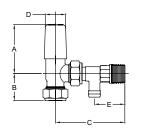


## Lockshield

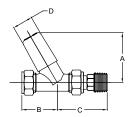
## 10/15mm Angle



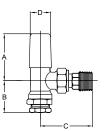
10/15mm Angle with Drain Off



15mm Straight (for horizontal mounting)







Model	Α	В	С	D	Е
iviodei	(mm)	(mm)	(mm)	(mm)	(mm)
10/15mm Angle	53.0	31.0	58.0	23.5	-
10/15mm Angle/Drain	53.0	31.0	76.6	23.5	34.0
15mm Straight	55.5	40.0	56.5	23.5	-
½" BSP Angle	53.0	27.0	58.0	23.0	-

NB: All measurements are nominal.

## **MATCHMASTER**

Description	Metal Finish	Wheel Head Order Code	Lockshield Order Code	Minimum Order Qty
10mm Angle	Brass	MR10WAB	MR10LAB	10
10mm Angle with Drain Off	Brass	-	MR10LABD	10
10mm Angle	Chrome	MR10WAC	MR10LAC	10
10mm Angle with Drain Off	Chrome	-	MR10LACD	10
15mm Angle	Brass	MR15WAB	MR15LAB	10
15mm Angle with Drain Off	Brass	-	MR15LABD	10
15mm Angle	Chrome	MR15WAC	MR15LAC	10
15mm Angle with Drain Off	Chrome	-	MR15LACD	10
15mm & ½" Angle (for iron and copper pipe)	Chrome	MR15WACIP	MR15LACIP	10
15mm Straight	Chrome	MR15WSC	MR15LSC	10
Drain Off Tail Only	Brass	-	DRAINB	1
Drain Off Tail Only	Chrome	-	DRAINC	1

# MATCHMASTER PUSHFIT PPV



10mm Angle	Chrome	MR10WACPF	MR10LACPF	20
10mm Angle with Drain Off	Chrome	-	MR10LACDPF	20
10mm (90°) Angle	Chrome	MR10WACPF90	MR10LACPF90	20
10mm (90°) Angle with Drain Off	Chrome	-	MR10LACDPF90	20
10mm Straight	Chrome	MR10WSCPF	MR10LSCPF	20
10mm (90°) Straight	Chrome	MR10WSCPF90	MR10LSCPF90	20
15mm Angle	Chrome	MR15WACPF	MR15LACPF	20
15mm Angle with Drain Off	Chrome	-	MR15LACDPF	20
15mm (90°) Angle	Chrome	MR15WACPF90	MR15LACPF90	20
15mm (90°) Angle with Drain Off	Chrome	-	MR15LACDPF90	20
15mm (90°) Straight	Chrome	MR15WSCPF90	MR15LSCPF90	20

# MATCHMASTER COMPRESSION

10mm (90°) Angle	Chrome	MR10WAC90	MR10LAC90	20
10mm (90°) Angle with Drain Off	Chrome	-	MR10LACD90	20