

TWO TIER PAYSTATION

DIMENSIONS (mm) H: 364 W: 352 D: 235-290

WEIGHT (kg)

14

RESISTANCE BS 5051 G2

CONSTRUCTION

304 stainless steel

PART NUMBER 011703

DATASHEET

TWO TIER PAYSTATION

Safetell's Two Tier Paystation allows both cashier and customer transaction in a closed space. The glass wall gives the cashier the freedom to open and close the tray when needed. Typical application includes Safetell DDA compliant screens and counters.

MAIN FEATURES

 Split level transaction tray allowing counter transactions to take place at different heights on either side of the counter



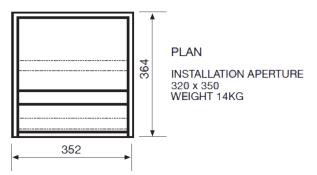
SERVICE &
MAINTENANCE
AVAILABLE

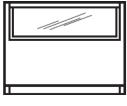
+44 (0) 1322 223 233

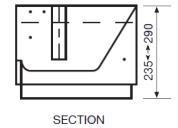
sales@safetell.co.uk safetell.co.uk

TECHNICAL DRAWINGS

TWO-TIER PAYSTATION







ELEVATION FROM CASHIERS' SIDE

WE ARE FULLY ACCREDITED













