# CONCEPTAIR WHEN LIGHTNESS DESIGNS SPACE

Aria.





## CONCEPT AIR WHEN LIGHTNESS DESIGNS SPACE

At Ideal Standard, we believe that a bathroom should be a living space, giving you more than just somewhere to brush your teeth. For the past 100 years, we've been creating products that transform a purely functional space into the ideal bathroom – a place to relax, make yourself beautiful, refresh and re-energise.

Developing the design philosophy of our ever-popular Concept range, Concept Air is the next generation of a refined aesthetic that brings unprecedented elegance to the bathroom. Taking inspiration from nature, the butterfly-like weightlessness of Concept Air creates an inspiring atmosphere of lightness.

For further inspiration visit **www.ideal-standard.co.uk** 

# FEELING AS LIGHT AS AIR

With its fine edges, crisp lines and slim, tapering profiles, Concept Air breathes an uplifting sense of lightness into any space.

Concept Air is the epitome of gossamer fineness. Its weightless beauty gives pleasure to the eye and joy to the spirit. While supremely delicate in form, Concept Air is, above all, robust and functional – performing brilliantly in the modern bathroom.



#### DESIGNED BY STUDIO LEVIEN

Our ever-popular Concept range was developed by award-winning designer Robin Levien and his acclaimed team. By building on the intrinsic design DNA of Concept, they've taken a classic to the next level – creating the refined evolution we call Concept Air.





Opening a world of versatility and variation, Concept Air brings you its distinct contemporary elegance in two contrasting styles. Choose the trim, angular shapes of Cube for a sharp, minimal look. Select Arc's fine, semi-circular profile for a softer, organic effect. Create the aesthetic that suits your vision.

With its bold, square geometry, the Cube range makes a definite statement, softened with subtle curves and shallow angles.

DISCOVER TWO FORMS OF LIGHTNESS WITH ARC AND CUBE

Products featured: Concept Air Arc 60cm washbasin with semi-pedestal. Concept Air Arc close coupled AquaBlade® WC with dual flush button cistern and wrap, slow close seat with quick release hinges. Concept Air left handed shower bath and shower bath screen with access panel and Concept Easybox Slim built-in thermostatic shower with Idealrain Cube M3 shower kit. Tesi single lever basin and dual control bath filler.







5

# A LIGHT TOUCH OF SPACE





From the sculptural ceramic elements to the stylish complementary furniture, the theme of elegance is expressed in every piece. But when you select the free standing bath, you're turning your bathroom into a zone dedicated to luxury.

The combination of our open shelf vanity unit with worktop and smaller vessel basin lets you continue the luxurious look while refining it for a smaller space.

Products featured: Concept Air Cube 40cm vessel basin with 60cm wall hung vanity unit with one drawer and one open shelf in Light Brown Wood with Matt Light Brown finish and matching worktop. Concept Air back-to-wall AquaBlade® WC with thin, slow close seat with quick release hinges. Concept Air free standing bath. Tesi tall single lever basin mixer and dual control bath filler.

## CONCEPT AIR CUBE A DESIGN EVOLUTION IN FOUR FORMS

Concept Air Cube's alluringly sleek look manifests itself in four basin shapes: vanity, vessel, pedestal and semi-countertop. These distinct options are designed to offer flexibility of installation and variety in style. While each offers the same crisp elegance, each makes a decisively individual design statement.



The increasingly popular double basin format is perfect for larger bathrooms. Our 124cm double vanity basin loses none of Concept Air's characteristic elegance while offering added dimension of personal luxury. The dedicated furniture units are available with four drawers or two drawers and open shelves.

With its slim profile, thin rim and tapering form, the Concept Air Cube washbasin shows off the essence of the range's design in all its purity. But its shallow profile conceals a luxurious internal depth. Cube basins can work with full and semi-pedestals and a range of dedicated cube units for all sizes. Cube is modern elegance personified.



The unsupported overhanging bowl of the 50cm semi-countertop basin lends an additional sense of weightlessness to the overall effect. It sits within its companion piece: the floor standing semi-countertop unit. Choose from one of our complementary ranges for the perfect mixer tap, such as the Tesi mixer, shown here.





The Concept Air Cube vessel basin is a celebration of fine lines and fine ceramics and transforms a bathroom into a spa-like sanctuary. It's available in two sizes and can be married with the accompanying vanity units or placed on your own worktop. Concept Air Cube's vanity basins come in a variety of sizes and formats. They can be combined with Concept Air's tailor-made wall hung vanity units with two soft closing drawers or one drawer with open shelving for a minimal look. Flexibility is another of Air's brilliant qualities.









### CONCEPT AIR ARC EMBRACE THE CURVE

The beautifully rounded forms of Concept Air Arc inspire a serene mood. The design language of circular, oval and shallow curves may be perfectly in tune with your interior style. Or perhaps the lack of corners could be a deciding factor for those designing smaller spaces or with bathrooms frequented by younger members of the family.





With a full pedestal, Arc basins exude slender elegance while the wall-mounted option enhances the sense of weightlessness.

# PART OF THE FAMILY

A family bathroom can be equally fun, fast and furious. Firstly, the space must perform to perfection, but there's no reason why it shouldn't be beautiful too.

The Concept Air Cube range is endlessly adaptable – by choosing the shower bath and a vanity basin, you achieve practicality and elegance in one. And the roomy drawers of the Cube or vanity units help to keep family clutter well hidden.

Products featured: Concept Air Cube 60cm vanity basin with 60cm two drawer furniture unit in Light Grey Wood. Concept Air Cube close coupled AquaBlade® WC with thin wrap, slow close seat with quick release hinges. Concept Air right handed shower bath and shower bath screen with access panel and Concept Easybox Slim built-in thermostatic shower with Idealrain Cube M3 shower kit. Tesi single lever basin and dual control bath filler.





## EVERY STYLE ANTICIPATED – EVERY PROBLEM SOLVED

From long experience, we know that every bathroom project is unique. We recognise every challenge and anticipate every possible configuration, and we've designed our ranges to accommodate them. With countless sizes and formats to choose from, you're bound to find perfection for your space.



We are a proud member of the UK's largest furniture association. Established in 1949, FIRA ensures all of our furniture meets the highest safety and legal standards.









The wall hung vanity unit is sure to bring a sense of weightlessness to your space. The addition of adjustable chrome legs offers further stability and makes a contemporary style statement.

## THE NEXT GENERATION OF STORAGE SOLUTIONS

In so many bathroom design projects, furniture is an afterthought. But to create that beautiful streamlined look, efficient storage is a must. Concept Air offers a fully comprehensive bathroom solution. Our wide range of complementary furniture demonstrates efficiency in function, flexibility in arrangement and variety in style.





When choosing Concept Air furniture, you can specify open shelves or, to keep your space supremely calm, opt for spacious soft close drawers. Practical can be beautiful.



## 20 FULLY FLEXIBLE STORAGE

Your bathroom, and the way it needs to function, is as individual as you are. A wide furniture choice is the key to making the space exactly right for you.

Concept Air offers a seemingly infinite choice of furniture formats, sizes and finishes. You can also choose between open shelving and drawers, and there's an inspirational variety of colours and finishes.



Our column units make an elegant addition to any bathroom, and the slim design provides maximum storage where wall space is limited. The half length units expand your space-planning possibilities.







### FURNITURE COLOURWAYS

Choose from six colour combinations, from the subtle pairing of Gloss and Matt White to the exciting contrast of luscious Matt Dark Brown against Matt White.







KN Gloss White carcass/fronts with Matt Grey interior trim





Light Brown Wood

carcass/fronts with

Matt Light Brown

interior trim



with Matt White

interior trim

Light Grey Wood carcass/fronts

Matt Dark Brown carcass/fronts with Matt White interior trim

## ALL BATHROOMS GREAT AND SMALL

With a wide selection of unit sizes, Concept Air Cube will fit snugly into compact bathrooms as well as gracing the grandest of spaces.



Our mini Cube vanity basin unit is tailormade for cloakrooms. Its large single drawer provides ample storage to keep things neat where space is at a premium.





## THE ADAPTABLE FLOOR-STANDING UNIT

Thanks to clever synergy in the two designs, both Cube and Arc semi-countertop basins can be mounted effortlessly into our floor standing semi-countertop unit.

These smart units make a fine, practical addition to your bathroom, and their slim simplicity aligns perfectly with both Cube and Arc styles.



For our full range of shower enclosures and fittings please visit idealstandard.co.uk or reference our Ideal Standard 2017 Collection brochure.





products and toiletries.



The floor standing units cleverly conceal plumbing as well as offering a practical storage space with an internal shelf for your cleaning

> The semi-countertop unit is great for small spaces, condensing basin, plumbing and storage into one neat and compact piece. The adjustable shelf height lets you make the most of the available internal space.

## A LIGHT TOUCH FOR THE SMALLEST ROOM


The sense of lightness that comes from Concept Air's fine lines and tapered profiles make it perfect for spatially challenging rooms, like cloakrooms.







Our small 40cm handrinse basin is an ideal solution for limited space. Take your pick from our wall hung, semi or full pedestal options, or, when storage is required, the short projection mini vanity unit with the Cube basin.



Products featured: Concept Air Cube 60cm vessel basin with 80cm wall hung vanity unit with two drawers in Gloss White with Matt Grey and matching tall column unit. Concept Air free standing bath. Tesi wal mounted single lever basin mixer and Tesi dual control bath filler.

T. III.

# MAKE A STATEMENT


27

Where there's room to express yourself, Concept Air rises confidently to the occasion. The free standing bath makes a stunning centrepiece, and the large vessel basin is its perfect partner.

Their soft arc tapering sides bring a quality of sculptural grace to the space. And with our vast range of furniture pieces, it's simple to achieve your optimum storage situation.


A.

## SLIMLINE AND FREE-FORM



## INTEGRATED TAP DECK

The tap deck runs along the full length of one side, giving you freedom to position fittings as you wish as well as providing a convenient place to stand toiletries.





bathing experience.





# CRAFTED FOR COMFORT

The gentle tapering shape of the bath provides perfect back support while the sloping rim supports the neck. And the thin rim equates to a greater internal volume for an indulgent



Free standing means you have the luxury of positioning the bath anywhere in the room, including a corner or alcove. To aid installation, the bath comes in two pieces, with the brassware and waste easily accessible.

<sup>30</sup> MULTI-FUNCTION ULTRA-LIGHT

The Concept Air shower bath is beautifully light in design while giving you all the versatility you desire, and the soft arcing backrest provides the ultimate in bathing comfort.





The sleek yet practical bath screen features a handy hinged access panel that enables you to turn on the shower before you get in, without getting wet or overreaching. And, when you've finished, it's so much easier to grab a nearby towel.

#### MATCH A CONCEPT BATH WITH CONCEPT AIR



#### TAPS & MIXERS TO COMPLETE THE LOOK

Add the finishing touch to your Concept Air basin and bath with taps and mixers from our Concept, Attitude, Tempo and Tesi ranges. Designed by Artefakt, the Tesi basin mixer, shown here, is an inspired fusion of geometric lines and rounded forms – the perfect match for Concept Air's elegant linear style.



As an evolution of our original Concept range, Concept Air is perfectly compatible with elements from that range, including the stylish double-ended Concept bath.





For a busy modern lifestyle, a bathroom should, primarily, be efficient. Within the Concept Air range, you'll find the products that deliver maximum functionality as well as maximum style.

Rarely have time for the indulgence of a bath? Then the shower bath is the logical solution. And if your bathroom regime is streamlined, then opt for the clean simplicity of our pedestal basin.

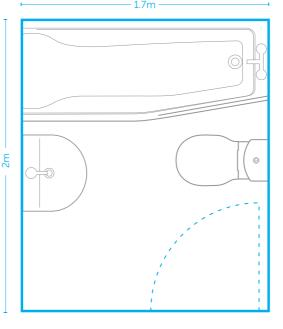
Products featured: Concept Air Cube 55cm washbasin shown with full pedestal. Concept Air Cube close coupled, back-to-wall AquaBlade<sup>®</sup> WC with thin, slow close seat with quick release hinges. Concept Air right handed shower bath and shower bath screen with access panel.

## BRILLIANT BATHS FOR SMALL SPACES

Planning a small bathroom is all about using space wisely. With our innovative Spacemaker bath range, you and your family could enjoy the many benefits of a luxurious, relaxing bath, even in the most compact of spaces.







Choosing a bath with a modified shape or slightly reduced dimensions is a smart way to get the most out of the available space while barely affecting the bathing experience.







AT DESIGN DESIGN

## THE FUTURE OF FLUSH TECHNOLOGY

Our Ideal Standard range featuring award-winning AguaBlade<sup>®</sup> technology sets new standards in flushing performance. Cleaner, smarter and quieter, these stylish WCs outperform all others on the market.

### CLEANER

AquaBlade<sup>®</sup> technology's optimised water pressure and smooth curves deliver outstanding levels of hygiene.

The 'microslot' channel system releases two powerful blades of water close to the top of the bowl that flush bacteria clean away. This leaves 95% of the bowl surface clean every time, compared with traditional WCs which leave 20% of the bowl unwashed. There's no unhygienic splashing, and the shape of the bowl makes it brilliantly easy to clean.



### ✓ SMARTER

The AquaBlade<sup>®</sup> dual flush system offers a more efficient use of water compared to standard flushes. You can choose between a 6-litre or a more eco-friendly 4-litre flush, helping you to save on both water and costs.

# Aqua Blade®

Since its launch in 2015, AquaBlade® technology has won some of the industry's most prestigious awards for its ground-breaking performance and design.



37

#### **QUIETER**

The narrow AquaBlade<sup>®</sup> channel reduces turbulence, making for a much quieter flush. And with its super-smooth soft close function, the seat closes slowly and quietly too.

## AHEAD OF THE CURVE

We've embraced the elegant qualities of the original Concept range and refined them further to create an ultra-slimline style.

Combine the elegantly tapering bowl and extremely thin soft close lid with our unrivalled, hygienic AquaBlade® technology, and it's clear that Concept Air WCs are an exemplar of innovation and design. Further benefits include a choice of installation styles and seat types.







For a minimalist look, Concept Air offers back-towall and wall hung WCs. And, depending on your installation requirements and flush preference, concealed cistern options or support brackets can be used within the unit to mount the wall hung WC.

### TWO SEAT STYLES

While each has its distinct style, our two different seat designs reflect the same slim aesthetic of the ceramics. Both come in standard or soft close options and benefit from an easy-take-off feature for easy maintenance and cleaning.





The Concept Air range features two close coupled WC options: fully back-to-wall or open backed, both available with Cube or Arc cisterns. The choice is down to personal preference or is dictated by installation type. The elegant cisterns feature a slim lid and dual push button. Water-saving options are also available.

Wrap WC seat

### ELEGANCE IN THE EN-SUITE

Complete your Concept Air en-suite bathroom with a showering solution from the Ideal Standard range.

With sympathetic styling, our collection of elegant enclosures and highperformance shower systems will fit in perfectly as well as giving you the outstanding quality and durability you expect.



Products featured: Concept Air Cube 124cm double vanity basin with 120cm four drawers unit in Gloss Grey with Matt White and matching tall column unit. Synergy wetroom panels with Concept Easybox Slim builtin thermostatic shower and Idealrain Dual Rainshower. Tesi single lever basin mixers.

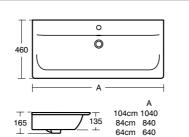
#### 42 CUBE BASINS



**Concept Air** Cube Vanity basin 104/84/64cm



Model	Ref.	Price
104cm, one tap hole	E075201	£428.40
84cm, one tap hole	E075401	£359.10
64cm, one tap hole	E076401	£207.90
Basin fixing set	E015767	£14.40
Contemporary bottle trap	E0079AA	£145.60
For use with vanity units and E0828, for E075401 for E076401; E0818, E08	; with E0819 a	nd <mark>E0827</mark> ,



**Concept Air Cube** Mini vanity basin 54cm

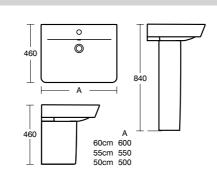
54cm, one tap hole	E076501	£157.5
Basin fixing set	E015767	£14.40
Contemporary bottle trap	E0079AA	£145.6

T [	0
380	0
ł	
т 15 1	

**Concept Air** Cube Basin 60/55/50cm




Model	Ref.	Price
60cm, one tap hole	E076601	£136.08
55cm, one tap hole	E076701	£124.74
50cm, one tap hole	E076801	£124.74
Full pedestal	E078101	£81.90
Semi-pedestal	E077201	£83.16
Basin fixing set	E015767	£14.40
Contemporary bottle trap	E0079AA	£145.60
Can be used with basin E0846, for E076701; E0		







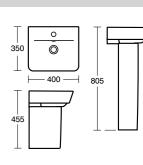
Model 50cm, one tap hole Can be used with ser and worktop E0839



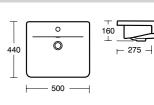
#### TESI TAPS & MIXERS

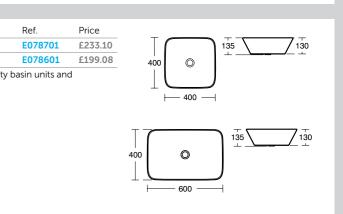
Concept Air shares key stylistic qualities with many other Ideal Standard products. We recommend the taps and mixers from our Concept, Attitude, Tempo and Tesi ranges. For example, Tesi's comprehensive range of basin and bath mixers are slim, clean and contemporary in design – perfectly reflecting the essence of Concept Air.

	Ref.	Price
2	E076901	£103.96
	E078401	£81.90
al	E078201	£83.16
	E015767	£14.40
	E0079AA	£145.60



	Ref.	Price
9	E077101	£226.80
emi-countertop unit E0837		E0837



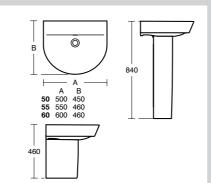


# ARC BASINS

#### Concept Air Arc Basin 60/55/50cm



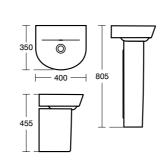
Model	Ref.	Price
60cm, one tap hole	E138501	£129.6
55cm, one tap hole	E138601	£118.8
50cm, one tap hole	E138701	£118.8
Full pedestal	E078101	£81.90
Semi-pedestal	E077201	£83.16
Basin fixing set	E015767	£14.40
Contemporary bottle trap	E0079AA	£145.6



Concept Air Arc Handrinse basin 40cm

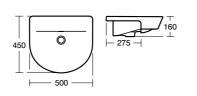


Model	Ref.	Price
40cm, one tap hole	E138801	£99.00
Small full pedestal	E078201	£81.90
Semi-pedestal	E078401	£83.16
Basin fixing set	E015767	£14.40
Contemporary bottle trap	E0079AA	£145.60



Concept Air Arc Semi-countertop basin 50cm







CONCEPT AIR ARC SEMI-COUNTERTOP BASIN



All prices shown include VAT at 20%

#### 46 WC & BIDETS

			Concept Air AquaBlade® Back-to-wall
Concept Air Cube AquaBlade® Close coupled WC suite	flush valve, 4/2.6 litresThin seat & coverE080901	Price $665$ $300 \rightarrow$ £187.74 $665$ $780$ £187.74 $665$ $780$ £98.28 $365 \rightarrow$ $400$ £141.12 $365 \rightarrow$ $400$	WC Concept Air AquaBlade®
Concept Air Cube AquaBlade® Close coupled back-to-wall WC suite	flush valve, 4/2.6 litresThin seat & coverE080901	Price $300 - 1$ £187.74 $665$ £187.74 $665$ $598.28$ $5141.12$	Wall hung WC Concept Air Back-to-wall bidet
Concept Air Arc AquaBlade® Close coupled WC suite		Price $665$ $780$ £187.74 $665$ $780$ £98.28 $365$ $400$ £141.12 $365$ $400$	Concept Air Wall hung bidet
Concept Air Arc AquaBlade® Close coupled back-to-wall WC suite	back-to-wall, horizontal outlet Cistern with dual flush valve, 6/4 litres Cistern with dual flush valve, 4/2.6 litres Thin seat & cover E080901	$\begin{array}{c} Price \\ \underline{E302.40} \\ \underline{E187.74} \\ \underline{E187.74} \\ \underline{E98.28} \\ \underline{E141.12} \end{array} \qquad $	The fundam of Cube and

The fundamentally different forms of Cube and Arc are elegantly reflected in the two cistern shapes: one uniformly square, the other displaying a gentle curve.

Slim wrap seat & cover

Slim wrap seat & cover,

slow close

slow close

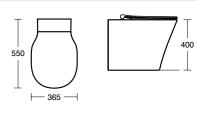
E081201

E081401

£98.28

£141.12

Model	Ref.	Price
Back-to-wall, WC bowl horizontal outlet	E079501	£302.40
Conceala cistern 6/4 litres dual flush	S362467	£109.01
Thin seat & cover	E080901	£98.28
Thin seat & cover, slow close	E081101	£141.12
Slim wrap seat & cover	E081201	£98.28
Slim wrap seat & cover, slow close	E081401	£141.12



Can be used with the WC unit; E1149

and worktop; E0839.

slow close

Model

Support brackets

(pair) with bolts

Conceala cistern

Thin seat & cover

Thin seat & cover,

slow close

slow close

Model

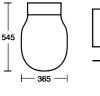
Model Wall hung bidet,

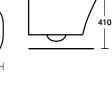
one tap hole Support brackets (pair) with bolts

one tap hole

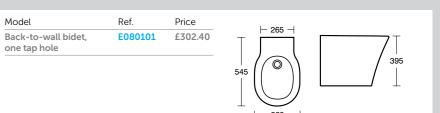
**Concept Air** 



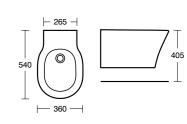




Can be used with the WC unit; E1149 and worktop; E0839.

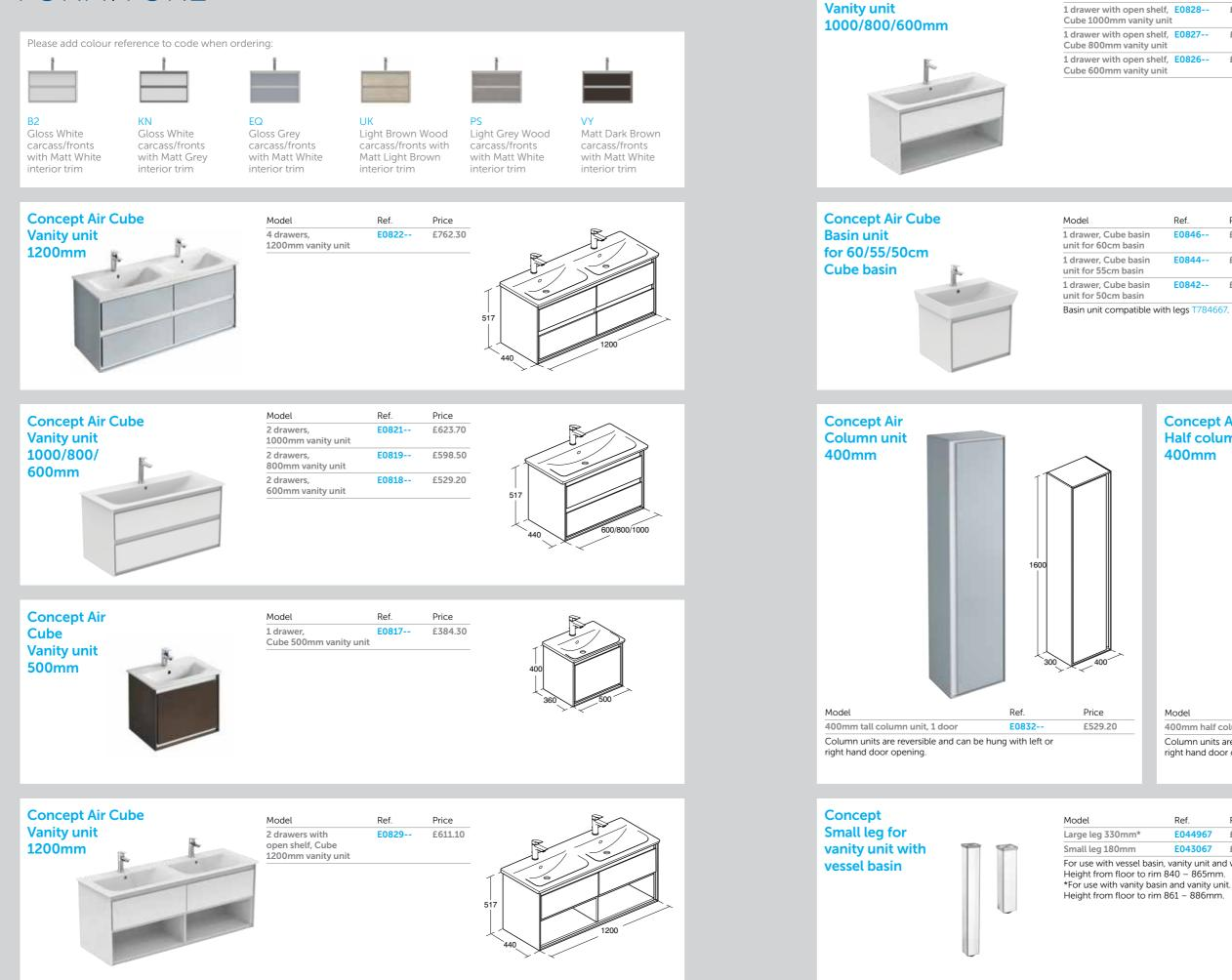


Ref.	Price
E080201	£340.20
E006067	£171.28





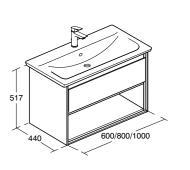
#### 48 **FURNITURE**



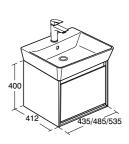
	Ref.	Price
shelf, ty unit	E0828	£497.70
shelf, y unit	E0827	£478.80
shelf, y unit	E0826	£428.40

Model

**Concept Air Cube** 

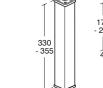


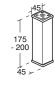










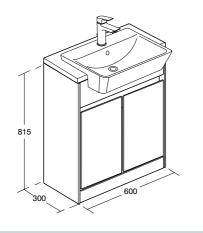


50





Price Model Ref. 600mm floor standing E0837--£378.00 semi-countertop basin unit, 2 doors



**Concept Air** Floor standing WC unit 600mm

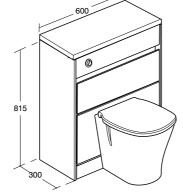


600mm floor standing E1149---£453.60 WC unit Cistern included. Includes dual flush cistern with push button. Adjustable 4/2.6 or 6/4 litre flush.

Ref.

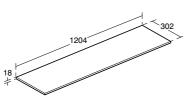
Price

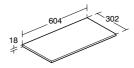
Model



**Concept Air** Semi-countertop and WC worktops 1200/600mm

Model Ref. Price 1200 x 300mm worktop E0841--£93.24 600 x 300mm worktop E0839--£69.30 Worktop to be used with semi-countertop unit E0837 unit and WC unit E1149.





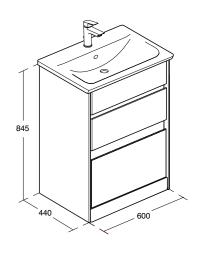


**Concept Air** Free standing vanity unit 600mm

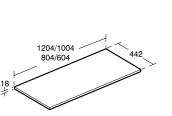
**Concept Air** Worktop for vanity unit Model 1200 x 440mm work 1000 x 440mm work 800 x 440mm workte 600 x 440mm workto For vessel basin instal


Model



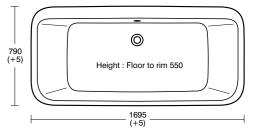


	Ref.	Price
ctop	E0852	£119.70
ktop	E0851	£100.80
top	E0849	£90.72
top	E0848	£80.64
llatio	n.	







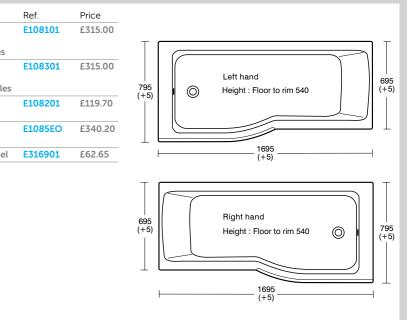


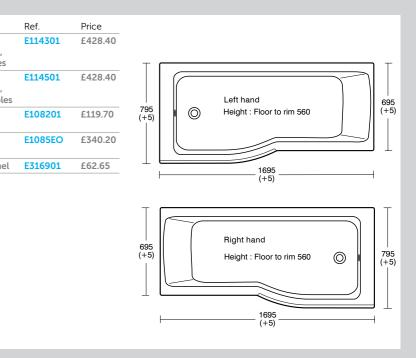
Ref.	Price
E729701	£338.33
E735601	£338.33
E861401	£425.15
E479601	£125.32
E483101	£62.65

Ref.	Price
E729201	£338.33
E735201	£338.33
E113901	£456.43
E860001	£425.15
E114101	£586.85
E319401	£125.32
E316901	£62.65

Concept Bath 170 x 75cm	No tap holes     E73       Idealform Plus+,     E86       no tap holes     Unilux 170cm       Unilux 170cm     E31       front panel     E31	Price 9501 £356.12 50201 £443.51 9401 £125.32 9501 £67.13	Height : floor to rim 540mm Height : IFP+ floor to rim 560mm 1695 (±5)	Concept Air Idealform 170 x 80cm shower bath	Model 170 x 80cm Idealform bath, left hand, no tap holes 170 x 80cm Idealform bath, right hand, no tap holes 1700mm shower bath panel Shower bath screen with access panel Unilux 70cm end panel
				Concept Air Idealform Plus+ 170 x 80cm shower bath	Model 170 x 80cm Idealform Plus+ bath, left hand, no tap holes 170 x 80cm Idealform Plus+ bath, right hand, no tap holes 1700mm shower bath panel Shower bath screen with access panel Unilux 70cm end panel
Products featured: Concept Idealform Plus+ bath with Tesi dual control bath filler.				<section-header></section-header>	Model Shower bath screen with access panel Compatible with Concept /





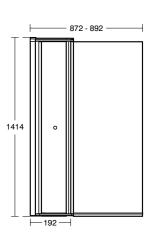


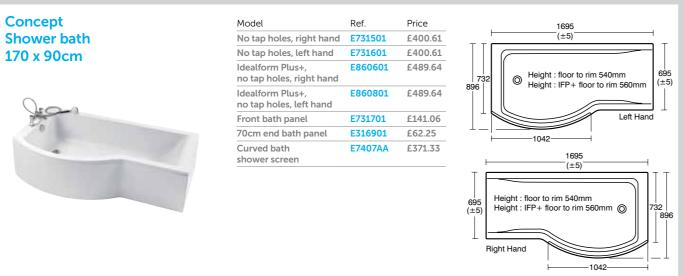


Ref.

Ref.

cept Air shower baths only.





#### All prices shown include VAT at 20%

Concept Shower Bath offers you an everyday indulgence.

Each bath has a gently sloped interior and a curvaceous exterior which echoes the soft rim of the Concept Air Arc basins, making them perfect for spa-style relaxation, whilst designed to maximise showering space.



## BATHS FOR ALL TYPES OF TIGHT SPACES



Concept Spacemaker bath 170cm

Ref. Model (no tap holes) Right hand E049801 Left hand E049901 Idealform Plus+ right hand E861601 Idealform Plus+ left hand E861801

E316901

Spacemaker bath front panel E050101 Unilux 70cm end panel Left hand bath shown.

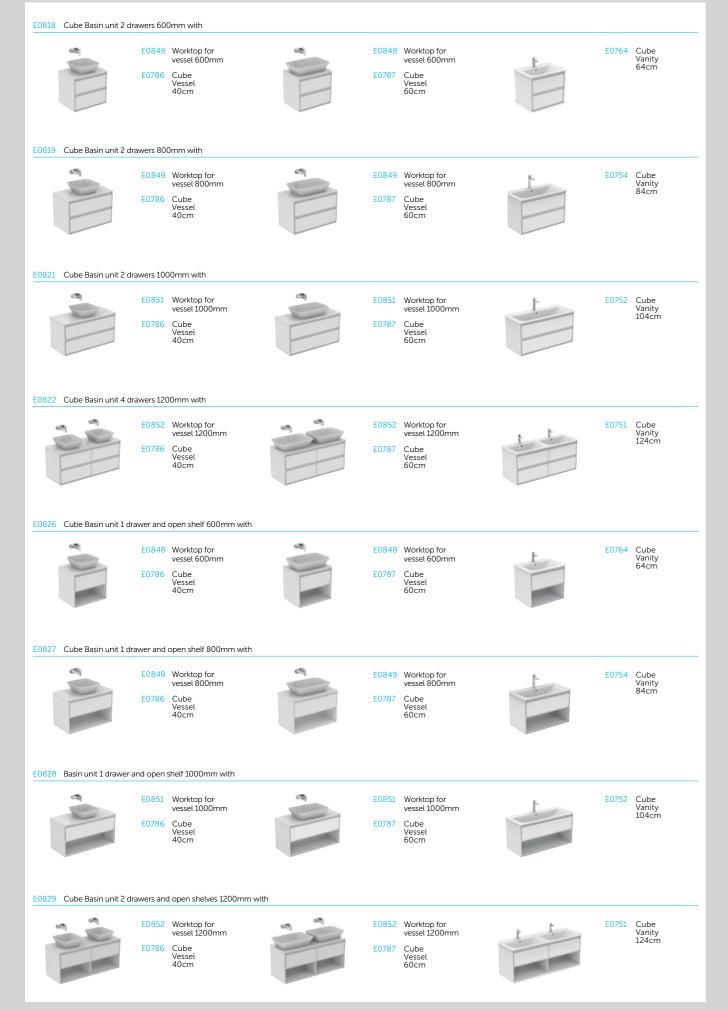


Products featured: Concept Shower bath Idealform Plus+ bath with Tesi dual control bath filler.

The innovative design of the Spacemaker bath combines a contemporary angular shape with an ergonomically curved internal backrest for comfort. The bath narrows at the tap end to accommodate awkward bathroom shapes and obstructive windows or the swing of the door. Available in left or right hand versions.

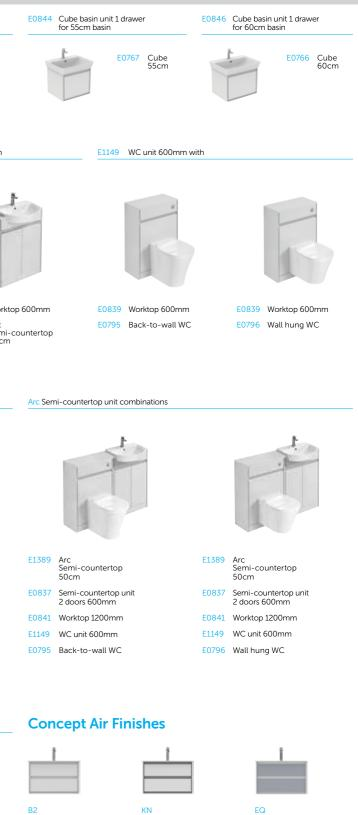
Price	1695 (±5)	
£398.29		
£398.29	550	
£497.87	(±5) 0 Left hand 695	
£497.87	(±5)	)
£142.55		
£62.65		
	Height floor to rim 540mm IFP+ height floor to rim 560mm Right hand	

### FURNITURE COMPATIBILITY MATRIX



E0817 Cube Vanity unit 1 drawer for 54cm vanity basin	E0842 Cube basin unit 1 drawer for 50cm basin with
E0765 Cube Vanity 54cm	E0768 Cube 50cm
E0836 Floor standing vanity unit 2 doors 600mm with E08	37 Semi-countertop unit 2 doors 600mm with
E0764 Cube Vanity 64cm E08. E077	39     Worktop 600mm     E0839     Work       71     Cube Semi-countertop 50cm     E1389     Arc Semi 50cr
Cube Semi-countertop unit combinations	;
E0771Cube Semi-countertop SocnE0837Semi-countertop unit 2 doors 600mmE0837Semi-countertop unit 2 doors 600mmE0841Worktop 1200mmE1149WC unit 600mmE1149WC unit 600mmE0795Back-to-wall WC	<ul> <li>E0771 Cube Semi-countertop Socm</li> <li>E0837 Semi-countertop unit 2 doors 600mm</li> <li>E0841 Worktop 1200mm</li> <li>E1149 WC unit 600mm</li> <li>E0796 Wall hung WC</li> </ul>
E0764Cube Vanity 64cmE0836Floor standing vanity unit 2 doors 600mmE0839Worktop 600mmE1149WC unit 600mmE0795Back-to-wall WC	E0764Cube Vanity 64cmE0836Floor standing vanity unit 2 doors 600mmE0839Worktop 600mmE1149WC unit 600mmE0796Wall hung WC

\*\* E0836 floor standing vanity unit, 600mm can be combined with 600mm WC unit (E1149) with a back-to-wall WC (E0795) or a wall hung WC (E0796). Please see pages 40 and 47.



Gloss White carcass/fronts with Matt White interior trim



Light Brown Wood carcass/fronts with Matt Light Brown interior trin

Gloss White carcass/fronts with Matt Grey

interior trim




Light Grey Wood carcass/fronts with Matt White interior trim

Gloss Grey carcass/fronts with Matt White interior trim



Matt Dark Brown carcass/fronts with Matt White interior trim



#### Guarantee

Our confidence in the quality and reliability of Ideal Standard products enables us to guarantee many of them for a lifetime. Our guarantee is offered on all products that have been used in the manner for which they were intended, and does not apply to any products that have been misused or abused in any way. Products must be installed and cared for in line with our fixing instructions and local water bye-laws. In the unlikely event the product fails within the guarantee period, we offer a free replacement or replacement part (or nearest equivalent). Liability is limited to individual products and does not cover consequential loss or damage on installation.

- 1. All ceramic products are guaranteed for a lifetime.
- Idealform and Idealform Plus+ acrylic baths are guaranteed for 25 years from date of purchase.
- Showers, bath panels, furniture, mixers and taps, WC suite seats and cistern fittings are guaranteed for five years from date of purchase. (Cistern and shower door seals are not included. Replacements can be found on our Fastpart website: www.fastpart-spares.co.uk)
- Shower enclosures and bath screens are guaranteed for ten years and shower trays for 25 years.
- Parts (including push button flush valves) are guaranteed for five years and will be replaced if found to be faulty.
- 6. Cistern diaphragms, seals and shower seals are not included. Replacements may be purchased through our parts supply service.
- 7. When your bathroom has been satisfactorily installed and is working well, please ensure you register your guarantee.
- The guarantee is transferable 'it applies to the product not the purchaser' provided guarantee registration details are passed on to the new owner. For full conditions, please refer to our website: www.ideal-standard.co.uk/guarantee.aspx.

Ideal Standard pursues a policy of continuing improvement in design and performance of its products. The right is therefore reserved to vary specifications without notice. While great care has been taken to ensure accuracy of all prices, product codes, descriptions and dimensions, Ideal Standard reserves the right to correct errors or misprints. Colour reproduction is as accurate as possible within the limitations of the printing process. For the full range of Ideal Standard bathrooms, pick up a copy of the Essentials brochure or download one at **www.idealstandard.co.uk** 



Ideal Standard International is registered to supply FSC<sup>®</sup> certified furniture.

This brochure has been printed on paper from well managed forests, approved by the Forestry Stewardship Council, using vegetable inks. Our printer holds ISO 14001 and FSC environmental accreditations. Should you wish to dispose of your brochure, we kindly request that you recycle it.

#### Brochure designed by CONRAN DESIGN GROUP

Credits

Prismatics White Hexagon Satin tiles www.johnson-tiles.com

'Aqua' Copper Ceiling Lights by NUD www.loandbeholdstore.com

©Ideal Standard UK Ltd / P1806(2) 04/17

Products featured: Concept Air Arc 40cm hand rinse basin with semi-pedistal. Concept Air Arc close coupled WC. Tesi piccolo mixer.

0

1

#### Ideal Standard (UK) Ltd

The Bathroom Works National Avenue Kingston Upon Hull HU5 4HS England

Tel: 01482 346461 Fax: 01482 445886 www.idealstandard.co.uk

