Schlüter® FINISHING PROFILES Schlüter® FINISHING PROFILES Schlüter® FINISHING PROFILES

Walls with decorative profiles

The manufacture of ceramic tiles with glazed edges is not common these days. The consequence: the grey or brown body of the tile is visible at the outside corners of walls or at the edges of skirting and transitions to other coverings, thus spoiling the otherwise beautiful appearance of a tile installation. This is where the Schlüter®-RONDEC, -QUADEC and -JOLLY finishing profiles come in. These profiles provide decorative edg-

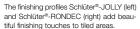
ing while protecting corners and edges effectively from damage. In addition, the profiles can be combined with

border profiles by Schlüter®-Systems

in matching colours.

Functionality and design







Perfect edge protection

in a few easy steps:



- Select Schlüter®-RONDEC, -QUADEC and -JOLLY according to tile thickness.
- 2. Using a notched trowel, apply tile adhesive over the area where the profile is to be placed. For outside wall corners, tile one wall first; then apply the adhesive to the corner area of the second wall.
- **3.** Press the trapezoid perforated anchoring leg firmly into the setting bed and align. Trowel additional tile adhesive over the leg to ensure full coverage and support of the tile edges.
- **4.** Firmly press the adjoining tiles into place and adjust them so that the tiled surface is flush with the top of the profile. In the profile area, tiles must be fully embedded in the tile adhesive.

Perfect edge protection

in a few easy steps:

- **5.** Abut the tile to the integrated joint spacer to ensure a uniform joint of 1.5 mm. For stainless steel profiles, leave a joint of approximately 1.5 mm. Fill the joint cavity completely with grout.
- **6.** Matching corner pieces are available for inside and outside corners. They allow for a fast, clean installation without mitre cuts.

Profiles for decoration and protection

Schlüter®-RONDEC, -QUADEC and -JOLLY are finishing profiles for outside wall corners of tile coverings. A variety of materials, colours, and surface finishes allow for a perfect match with tile and grout colours and can be used to create interesting contrasts. The profiles protect tile edges from damage. The stainless steel version can be used as a finishing profile for floor coverings or as stair nosing. The profiles can also be used as a finishing profile at corners or skirtings for other materials such as carpet or parquet.





Schlüter®-DESIGNLINE

Schlüter®-DESIGNLINE is a border profile for creating decorative designs in wall coverings.


It is available in stainless steel, chrome plated brass and anodised aluminium. Choose from a wide variety of matt, polished, and brushed surface options. The profiles can be combined at outside wall corners with the colour and finish coordinated Schlüter®-RONDEC and -QUADEC profiles.



Schlüter®-DESIGNLINE



Alu. polished brass anodised



Alu. polished titanium anodised

Material and shopping checklist

For walls with tile coverings, you will need the following materials: Schlüter®-JOLLY, -RONDEC or -QUADEC Schlüter®-RONDEC or -QUADEC inside corners Schlüter®-RONDEC or -QUADEC outside corners Schlüter®-DESIGNLINE border profiles Tile Grout Dry-set mortar (tile adhesive)

Your retail store:			

Schlüter-Systems KG · Schmölestraße 7 · D-58640 Iserlohn
Tel.: +49 2371 971-261 · Fax: +49 2371 971-112 · www.schlueter-systems.com
Schlüter-Systems Ltd. · Units 4-6 Bardon 22 · Beveridge Lane · COALVILLE
Leicestershire LE67 1TE · Tel. 00 44 (0) 1530 813396 · Fax. 00 44 (0) 1530 813396
Internet www.schluter.co.uk · E-mail technical@schluter.co.uk · sales@schluter.co.uk

Schlüter® Finishing Profiles delivery units

Schlüter® FINISHING PROFILES

Materials		JOLLY	RONDE	COUAD	DESIGN.
Stainless steel	Е	O*	0	0	0
Stainless steel, brushed	EB	O*	0	0	<u> </u>
Stainless steel, polished	EP		0	0	
Stainless steel, 1.4404 (V4A)	EV4A	O*	0	0	
Brass	М	○ *			
Brass, chrome plated	MC	0	0	0	0
Aluminium	А	O*			
Aluminium, satin anodised	AE	O*	0	\circ	0
Aluminium, polished chrome anod.	ACG	0	0	0	<u> </u>
Aluminium, brushed chrome anod.	ACGB		0	0	<u> </u>
Aluminium, brass anodised	AM		0		$\overline{}$
Aluminium, polished brass anodised	AMG	0	0		0
Aluminium, brushed brass anodised	AMGB	}	0		0
Aluminium, satin copper anodised	AK		0		0
Aluminium, polished copper anod.	AKG		0		<u> </u>
Aluminium, brushed copper anod.	AKGB		0		0
Aluminium, satin titanium anodised	AT		0	0	$\overline{}$
Aluminium, polished titanium anod.	ATG		0	0	0
Aluminium, brushed titanium anod.	ATGB		0	0	0
Aluminium, brushed graphite black	AGSB		0		
Aluminium, cross brushed anodised natural	AEX			0	
Aluminium, cross brushed brass anodised	AMX			0	
Aluminium, cross brushed titanium anodised	ATX			\circ	
Aluminium, cross brushed quartz grey anodised	AQGX			0	
Aluminium, colour coated	AC	0		0	
Aluminium, tuscan textured coating	TS		0	0	
PVC colour coated		(P)	O (PRO, PR	G) (PQ)	

*O available as Schlüter®-SCHIENE

Other system solutions

Would you like to know more about Schlüter® products and system solutions for tile installation? The following brochures are available from our distribution partners. For more information, please visit our website at www.schluter.co.uk.



Schlüter®-DILEX – Profile system for permanently maintenance free movement joints and perimeter joints




■ Schlüter®-KERDI – Secure waterproofing in just a few steps



 Schlüter® Balcony Systems: Complete solutions for new construction and renovation of balconies and terraces



 Schlüter®-DITRA – Waterproofing and uncoupling membrane for tile installations on problematic substrates (e.g., wood, plaster, or cracked substrates)



■ Schlüter®-TREP – Slip resistant stair nosing profiles



■ Schlüter®-BEKOTEC-THERM – The ceramic thermal comfort floor





EDGE PROTECTION AND DESIGN OPTIONS
FOR TILED WALLS



INNOVATIVE PROFILES